

#### Disclaimer

Information provided in this Digest is made available without charge, as a public service, in good faith. The information provided is derived from sources believed to be reliable and accurate at the time of publication. However, use of the information in the Digest is at your own risk. The Digest is provided solely on the basis that users will be responsible for making their own assessment of the information provided therein and users are advised to verify all representations, statements and information for decisions that concern the conduct of business that involves monetary or operational consequences.

Each user waives and releases the Department of Mines and Petroleum and the State of Western Australia and its servants to the full extent permitted by law from all and any claims relating to the use of the material in the Digest. In no event shall the Department of Mines and Petroleum or the State of Western Australia be liable for any incidental or consequential damages arising from any use or reliance on any material in the Digest.

## Copyright © 2012

Copyright in this document is reserved to the State of Western Australia. Reproduction except in accordance with copyright law is prohibited.

# LIST OF FIGURES, TABLES AND MAPS

FIGURES		
Figure 1	Mining Investment	5
Figure 2	New Capital Investment	5
Figure 3	Mineral Exploration Expenditure	5
Figure 4	Petroleum Exploration Expenditure	5
Figure 5	Average Price Comparison 2010 and 2011	5
Figure 6	Australian Merchandise Exports 2011	5
Figure 7	Major Commodities by Value 2010 and 2011	6
Figure 8	Selected WA Commodities Relative to World Production	6
Figure 9	Value of Minerals and Petroleum by Commodity	6
Figure 10	Exchange Rate US\$/A\$	7
Figure 11	Exchange Rate Trade Weighted Index	7
Figure 12	Australian Dollar Exchange Rate Against Major Currencies	7
Figure 13	Non-Rural Commodity Price Index	7
Figure 14	WA Mineral and Petroleum Exports 2011	8
Figure 15	WA Merchandise Exports 2011 by Country	8
Figure 16	WA Merchandise Exports 2011	8
Figure 17	Gold Exports	8
Figure 18	Petroleum Exports	9
Figure 19	Crude Oil and Condensate Exports	9
Figure 20	Iron Ore Exports	9
Figure 21	Alumina Exports	9
Figure 22	Nickel Exports	9
Figure 23	Heavy Mineral Sands Exports	9
Figure 24	Average Iron Ore Fines (all grades)	10
Figure 25	Gold Price	10
Figure 26	Tapis Crude Oil Price	10
Figure 27	Nickel Price	11
Figure 28	Alumina Price	11
Figure 29	Uranium Price	11
Figure 30	WA Average Domestic Natural Gas Price	11
Figure 31	Copper Price	12
Figure 32	Lead Price	12
Figure 33	Zinc Price	12
Figure 34	LNG Import Prices	13
Figure 35	Average LNG Import Prices	13
Figure 36	Average Natural Gas Prices	13
Figure 37	Historic Gold Prices	14
Figure 38	Historic Nickel Prices	14
Figure 39	Historic Oil Prices	15
Figure 40	Gold Quantity and Value by Quarter	15
Figure 41	Nickel Quantity and Value by Quarter	15
Figure 42	Heavy Mineral Sands Value by Quarter	15
Figure 43	Iron Ore Quantity and Value by Quarter	15
Figure 44	Alumina Quantity and Value by Quarter	15
Figure 45	Crude Oil and Condensate Quantity and Value by Quarter	15

Figure 46	Nickel Quantity	16
igure 47	Heavy Mineral Sands Value of Production	16
igure 48	Gold Production	16
igure 49	Crude Oil and Condensate Quantity	17
igure 50	Iron Ore Quantity	17
igure 51	Alumina Quantity	17
igure 52	Crude Oil and Condensate Production 2011	18
igure 53	Natural Gas Production 2011	18
Figure 54	OPEC Share of World Crude Oil Reserves	18
Figure 55	China's Crude Steel Production and Iron Ore Imports	18
Figure 56	Sales by Commodity 2011	21
igure 57	Value of Minerals and Petroleum by Region 2011	25
igure 58	Royalty Receipts 2011	26
Figure 59	Royalty Receipts by Commodity	26
igure 60	Minerals and Petroleum Employment 2011	32
TABLES		
Table 1	Quick Resource Facts	4
Table 2	Mineral Tenements in Force 1978 Act	19
Table 3	Petroleum Titles	19
Table 4	Quantity and Value of Minerals and Petroleum	20
Table 5	Quantity and Value of Selected Major Commodities	22
Table 6	Value of Minerals and Petroleum by Region by LGA	24
Table 7	Value of Minerals and Petroleum by Region by Commodity	25
Table 8	Royalty Receipts 2010 and 2011	26
Table 9	Average Number or Persons Employed in the WA Minerals Industries	27
Table 10	Average Number or Persons Employed in the WA Petroleum Industries	33
Table 11	Principal Mineral and Petroleum Producers	34
MAPS		
Map 1	Local Government Boundaries	42
Map 2	Local Government Boundaries – Inset	43
Map 3	Major Mineral and Petroleum Projects in WA	44
Map 4	Major Mineral and Petroleum Projects in WA – Inset A & B	45
	Data Sources	40
	Abbreviations	41
	Weights and Measures	41
	Units and Conversion Factors	41

# WESTERN AUSTRALIAN RESOURCES INDUSTRY DELIVERS A RECORD \$107 BILLION IN SALES IN 2011

The value of Western Australia's mineral and petroleum industry reached a record high of \$107 billion in 2011 representing an increase of 16 per cent over the previous year. This is the second time resource sales have exceeded \$100 billion and is significant considering the 12 per cent appreciation of the Australian dollar against the US dollar during 2011.

This outcome was supported by exceptionally high commodity prices and robust overseas demand for the State's resources. The sales record was delivered against a backdrop of flooding from a longer than normal wet season and increasing costs and skills shortages which are hampering expansions and developments.

The most outstanding sales outcome in 2011 came from the iron ore sector. Coupled with petroleum and gold, these three sectors accounted for 89 per cent or \$95.1 billion of all mineral and petroleum sales.

Western Australia is very prominent in the global iron ore industry. In 2011 another sales record was set, resulting in an average 34 per cent increase in value each year over the past five years. With its close proximity to Asia, vast iron ore reserves and project expansions, Western Australian producers are well placed to remain a significant contributor to growth in the national economy.

The strong Australian dollar traded at an average of US\$1.03 during 2011. High commodity prices helped to compensate for the strengthening Australian dollar and played an important role in raising the value of Western Australian mineral and petroleum sales in 2011.

In 2011, Western Australia accounted for a record 46 per cent of Australia's merchandise exports which were worth \$263 billion. Queensland followed with 20 per cent, New South Wales 15 per cent and Victoria contributed around eight per cent.

Mining and petroleum dominated Western Australia's merchandise exports accounting for 92 per cent of the total in 2011 with China remaining the State's largest market, taking 43 per cent. Japan followed with 19 per cent and South Korea with nine per cent.

The magnitude of the State's mining developments is demonstrated in the Australian Bureau of Statistics

(ABS) figures for 2011. This data shows that Western Australia's share of national mining capital expenditure rose 44 per cent to \$35.6 billion and accounted for 56 per cent of the total (\$63.5 billion). Over the past five years private new capital expenditure by the industry has grown on average by 23 per cent.

Western Australia attracted the bulk of mineral and petroleum exploration expenditure in Australia drawing in 51 and 71 per cent respectively in 2011.

As highlighted by record sales in 2011, the State's mineral and petroleum industry remains globally competitive and is in a very strong position given the uncertain global economic outlook. This follows a decade of rapid expansion where the value of resource sales has increased on average by 14 per cent each year. Supported by a substantial pipeline of resource investment activity, the industry is well placed to take advantage of Asian industrialisation and the resultant strong demand for commodities.

### Highlights in 2011

Iron ore is the State's largest sector accounting for a record \$62.8 billion in 2011, an increase of 29 per cent on last year. This also represents 59 per cent of total sales in 2011. Australian dollar prices for all grades of iron ore from Western Australian producers increased by an average of 32 per cent over the year. Adverse weather conditions early in 2011 affected shipments of iron ore however overall exports increased by eight per cent to 427 million tonnes.

**Petroleum**, which includes crude oil, condensate, LNG, natural gas, LPG butane and propane, is Western Australia's second largest resource sector after iron ore accounting for \$23.5 billion or 22 per cent of total sales in 2011. This represents a three per cent increase in overall value compared to the previous year.

LNG was the second most valuable commodity in the State in 2011. Output decreased by three per cent to 16 million tonnes although the value of LNG sales rose by seven per cent to \$9.3 billion. LNG production is forecast to grow in the period ahead due to increased demand from Asia and supply from new projects including Woodside Energy's Pluto LNG project which commenced production in March 2012.

**Gold** ranked third in terms of overall value and reached \$8.8 billion, representing eight per cent of all sales in 2011. The price of gold was up by 28 per cent in US dollar terms and this reflects gold's role as a 'safe haven' investment given concerns about the world economy. Output of gold decreased by almost two per cent to 5.8 million ounces.

The value of **crude oil** sales from Western Australia fell by four per cent to \$7.9 billion in 2011, making crude oil the fourth most valuable commodity. International events pushed up the Tapis crude oil price by 40 per cent to average US\$118 a barrel in 2011. This reflects disruptions to oil supply in Libya, political unrest in the Middle East and North Africa, and an increase in Japan's oil-fired electricity generation following the March 2011 earthquakes and tsunami. Crude output decreased by 18 per cent to 76.2 million barrels despite increased production during the period from the Pyrenees and Stybarrow fields.

**Alumina** claimed fifth place in 2011 with output down marginally by two per cent to 12.3 million tonnes. Strengthening of the Australian dollar offset the 19 per cent rise in the US dollar price for alumina, resulting in the value of alumina sales increasing by four per cent to reach \$4.1 billion.

The value of **condensate** increased by ten per cent to reach just over \$4 billion, however output fell by 13 per cent to 39.5 million barrels.

**Nickel**, in seventh place, contributed \$3.9 billion or four per cent to the total value of the State's resources in 2011. A five per cent increase in the US dollar nickel price was not sufficient to counteract the strengthening of the Australian dollar and resulted in the value of nickel sales falling by nine per cent. Nickel production was up marginally by one per cent to 188 thousand tonnes.

Domestic **natural gas** sales fell by four per cent to 8.9 billion cubic metres in 2011 whilst the value of sales rose slightly by two per cent to \$1.4 billion. **LPG butane** and **propane's** output fell by 13 per cent and the sales value also fell to \$746 million, which was down two per cent on the previous year.

**Base metals** (copper, lead and zinc) were down in terms of overall value by 15 per cent to \$1.4 billion in 2011.

**Copper** dominated base metals in terms of value however output fell by five per cent to 146 thousand tonnes in 2011. US dollar copper prices were up by

17 per cent compared to 2010, however the value of copper sales fell by seven per cent to \$1.2 billion.

**Lead** shipments fell by 84 per cent to eight thousand tonnes in 2011 due to the closure of the Magellan lead mine and sales followed with a similar fall to \$19 million.

Sales values of **zinc** were down by 24 per cent to \$147 million and volumes were down by 10 per cent to 73 thousand tonnes in 2011.

The total value of **mineral sands** sales was up by 14 per cent to \$602 million in 2011. This was chiefly due to improved output and prices for synthetic rutile.

In 2011, the value of **salt** sales fell by 13 per cent to \$336 million largely due to a strong Australian dollar. Volumes increased by six per cent to 12.2 million tonnes.

**Diamond** sales volumes fell sharply in 2011 decreasing by 44 per cent to eight million carats. Declining grades in the Argyle mine together with a heavy wet season were responsible for reduced production.

**Coal** production remained static at almost 7 million tonnes in 2011.

Output for **Cobalt**, as a by-product of nickel mining, remained static in 2011. A 14 per cent fall in the average US dollar price of cobalt in 2011 contributed to a 24 per cent fall in the value of sales which reached \$128 million.

Western Australia's mineral and petroleum resources in order of value for 2011 are:

Commodity	Billion
Iron Ore	\$62.8
Crude Oil and Condensate	\$12.0
LNG	\$9.3
Gold	\$8.8
Alumina	\$4.1
Nickel	\$3.9
Others	\$6.1
Total	\$107.0

All data is for the 2011 calendar year unless otherwise stated

Output of minerals and energy	\$ million
Vestern Australia	\$107,049
ustralia (DMP estimate)	\$188,000
VA minerals	\$83,512
VA petroleum	\$23,537
Najor West Australian Commodities	\$ million
on Ore	\$62,786
etroleum	\$23,537
old	\$8,795
lumina	\$4,127
lickel	\$3,923
rude Oil and Condensate	Million barrels
/estern Australia	110
ustralia	143
/A share	77%
atural Gas (inc. LNG feedstock)	Million cubic metres
Vestern Australia	32,685
ustralia	52,232
/A share	63%
lerchandise Exports	\$ million
/estern Australia	\$121,202
ustralia	\$263,000
/A share	46%
VA exports of minerals and energy as % share of all State Merchandise exports	92%
Nineral and Energy Exports	\$ million
Vestern Australia	\$110,923
ustralia (DMP estimate)	\$182,000
VA share	61%
xploration	\$ million
Vestern Australian mineral	\$1,825
ustralian mineral	\$3,573
/A share	51%
Vestern Australian petroleum	\$2,346
ustralian petroleum	\$3,293
/A share	71%
rivate New Capital Investment	\$ million
ustralia	\$137,939
/estern Australia	\$45,239
/A share	33%
ustralian minerals and energy	\$63,505
Vestern Australian minerals and energy	\$35,551
/A share	φ35,531 56%
VA GILLIO	\$ million
conomy	3 HIIIIIUII
	· · · · · · · · · · · · · · · · · · ·
ustralia GDP 2010-11	\$1,320,057
conomy Australia GDP 2010-11 Vestern Australian GSP 2010-11 Alining component of WA GSP	· · · · · · · · · · · · · · · · · · ·

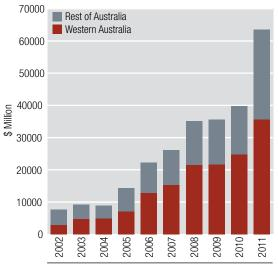


Figure 1. Mining Investment Source: ABS

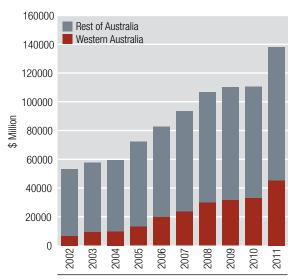


Figure 2. New Capital Investment Source: ABS

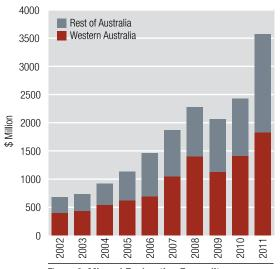


Figure 3. Mineral Exploration Expenditure Source: ABS

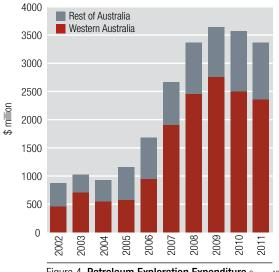


Figure 4. Petroleum Exploration Expenditure Source: ABS

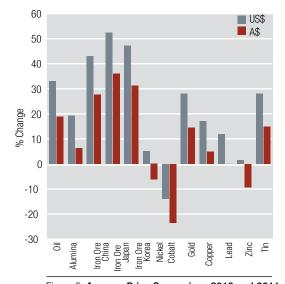


Figure 5. Average Price Comparison 2010 and 2011

Source: LME, Kitco, Metal Prices, WATC and DMP

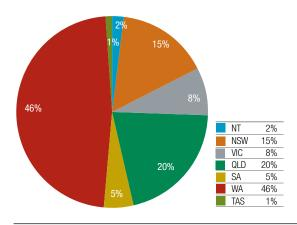


Figure 6. Australian Merchandise Exports 2011 \$263 billion Source: ABS

Note: These percentages are based on data which includes \$8.8 billion of re-exported goods and of no State origin available and account for around 3% of the total.

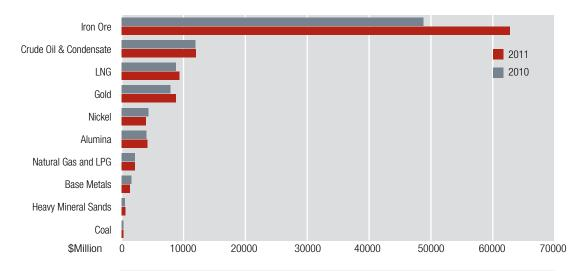


Figure 7. Major Commodities by Value 2010 and 2011 Source: DMP

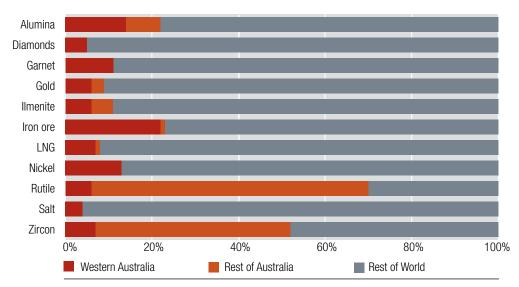


Figure 8. Selected WA Commodities Relative to World Production Ending 2011 by Quantity
Source: DMP, BREE, USGS
The latest comparable data show that the Western Australian share (by quantity) of the world's output of the following

The latest comparable data show that the Western Australian share (by quantity) of the world's output of the following products was: alumina 14%, gamet 11%, gold 6%, ilmenite 6%, iron ore 22%, LNG (sea-borne trade) 7%, nickel 13%, rutile 6%, salt 4%, zircon 7% and 5% of diamonds (mainly industrial grade)

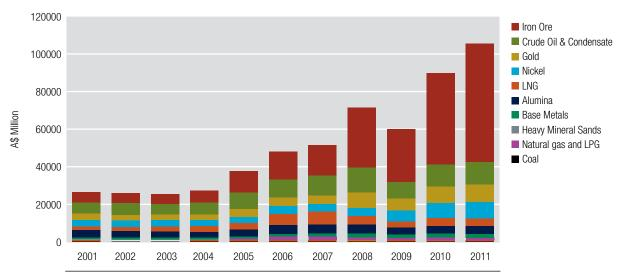
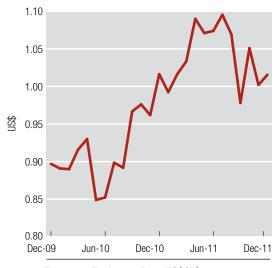


Figure 9. Value of Minerals and Petroleum by Commodity Source DMP





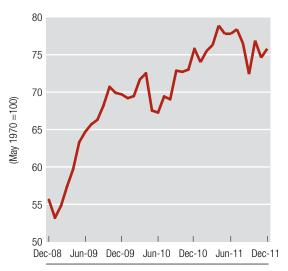


Figure 11. Exchange Rate Trade Weighted Index (units of foreign currency per A\$)

Source: Reserve Bank of Australia Definition: "Trade weighted index" is the average value of A\$ in relation to the currencies of Australia's major trading partners.

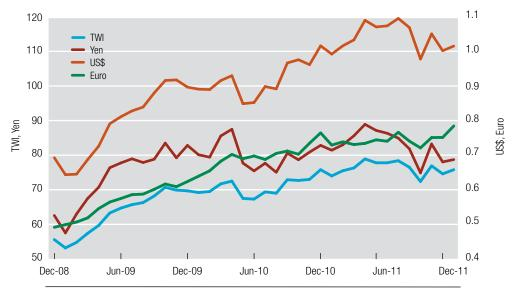


Figure 12. Australian Dollar Exchange Rate Against Major Currencies (May 1970 = 100) Source: Reserve Bank of Australia

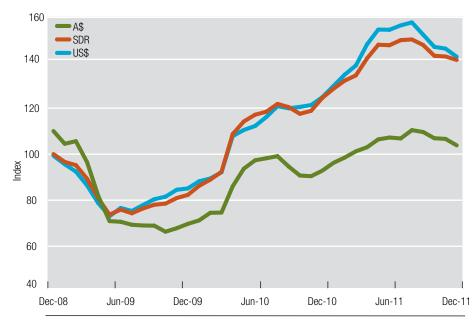


Figure 13. Non-Rural Commodity Price Index (2008–09 = 100) Source: Reserve Bank of Australia

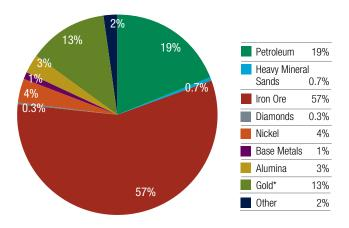


Figure 14. Western Australian Mineral and Petroleum Exports 2011
Total Value A\$110.9 billion Source: DMP

\* Includes \$6.1 billion of gold refined/processed and exported from Western Australia, but produced from mining operations in other States, Territories and overseas.

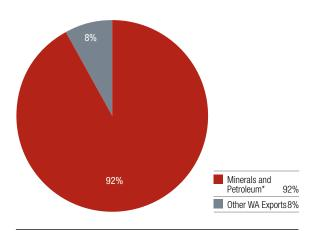


Figure 15. Western Australian Merchandise Exports 2011 \$121.2 billion Source: DMP and ABS

Other includes wheat, wool, wood chips, live animals, seafood, meat, pearls and other agricultural and manufactured items.

\* Revised from 95% 5 April 2012.

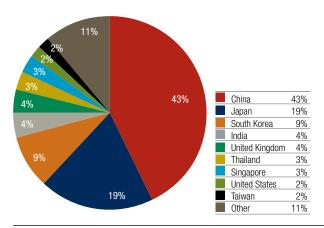


Figure 16. Western Australian Merchandise Exports by Country 2011 \$121.2 billion Source: ABS

### Gold Export update 2011

The Australia Bureau of Statistics (ABS) release trade data that indicates a significant rise in Western Australian gold exports. However, this apparent increase in gold exports from Western Australia is due to a restructuring of Australia's gold refining industry in the late 1990's through to October 2002 when the AGR Matthey partnership was created. The latest change occurred in March 2010 when the AGR Matthey partnership was dissolved and full ownership returned to the Western Australian Mint.

As a result of the mergers made in 2002, all Australian gold is now refined at the Western Australian Mint (usually known as The Perth Mint). The Victorian refinery still refines silver and jewellery products.

Gold export data published by the ABS from Western Australia must therefore be interpreted with some caution. It includes gold produced in other States and Territories, in addition to production from overseas operations, namely Papua New Guinea and Asia, which is refined and exported from Western Australia. This export figure is therefore larger than Western Australia's own level of gold production.

The ABS estimates that gold exports from Western Australia in 2011 amounted to approximately \$14.9 billion. Approximately 59% or \$8.8 billion was gold produced in Western Australia. The remaining 41% (approximately \$6.1 billion) can be attributed to gold refined and exported from Western Australia but produced from mining operations in other States, Territories and overseas.

Overseas imported gold also includes scrap which is refined in Western Australia and exported.

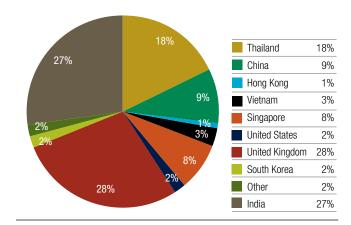


Figure 17. Gold Exports

Total Value \$14.9 billion Source: ABS and DMP

Note: Includes gold refined/processed and exported from Western Australia, but produced from mining operations in other States, Territories and overseas.

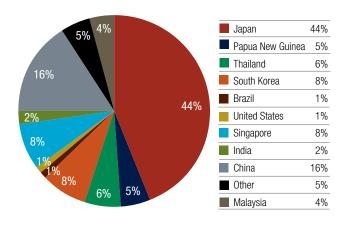


Figure 18. **Petroleum Exports**Total Value \$21.6 billion Source: DMP and ABS

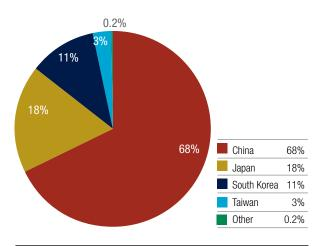


Figure 20. Iron Ore Exports Total Value \$62.8 billion Source: DMP

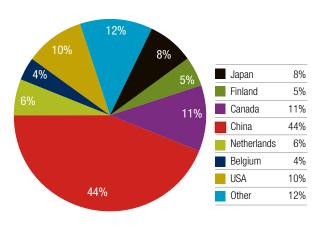


Figure 22. Nickel Exports Total Value \$3.9 billion Source: DMP

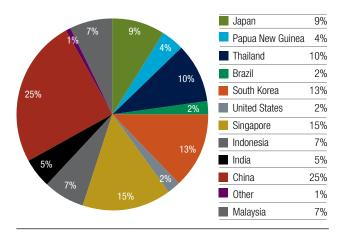


Figure 19. Crude Oil and Condensate Exports
Total Value \$11.46 billion Source: DMP and ABS

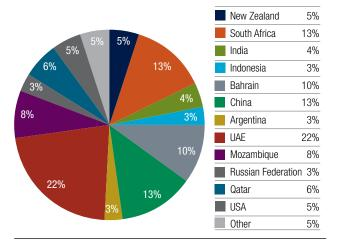


Figure 21. Alumina Exports Total Value \$3.5 billion Source: DMP

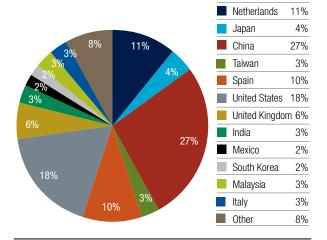


Figure 23. **Heavy Mineral Sands Exports**Total Value \$931 million Source: DMP

Note: Exports include titanium dioxide and product sourced from private land, overseas and other States and processed in Western Australia

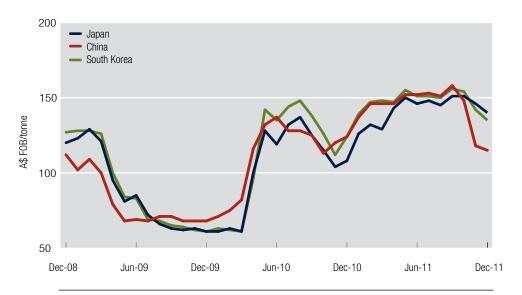


Figure 24. Average Iron Ore Fines (all grades) Received by Western Australian Producers Source: DMP

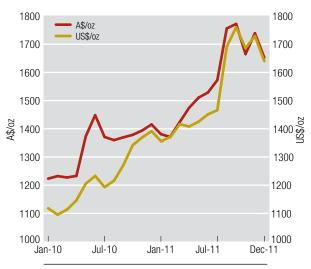


Figure 25. Gold Price Source: Perth Mint and London Fix

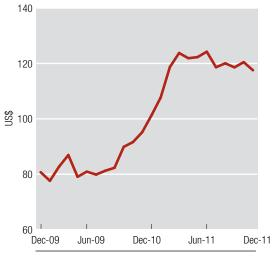


Figure 26. **Tapis Crude Oil Price US\$/bbl** Source: WA Treasury Corporation

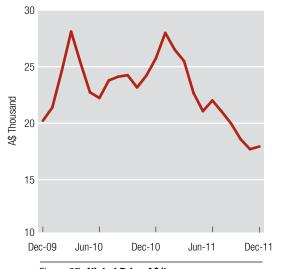


Figure 27. **Nickel Price A\$/tonne**Source: LME Cash, Monthly Average

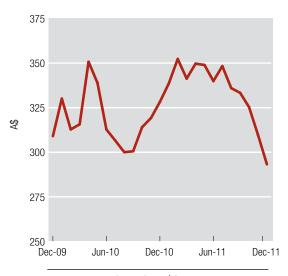


Figure 28. Alumina Price A\$/tonne Source: ABS

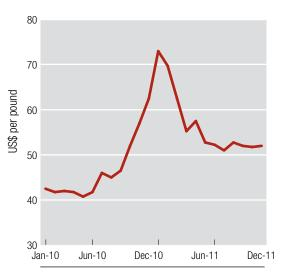


Figure 29. **Uranium Price** Source: UX Consulting

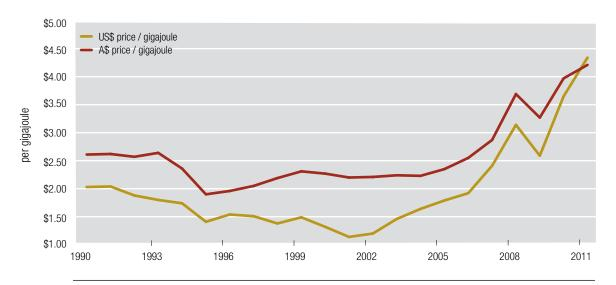


Figure 30 | **Western Australian Average Domestic Natural Gas Price** Source: DMP

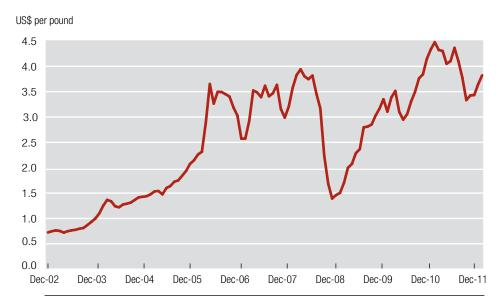


Figure 31. Copper Price Source: Metalprices.com

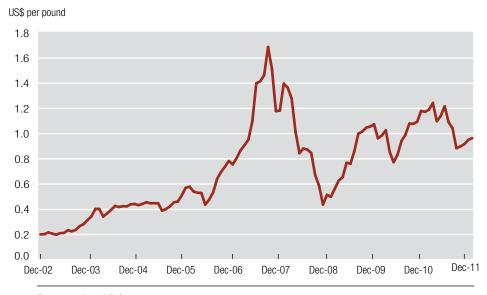


Figure 32. **Lead Price** Source: Metalprices.com

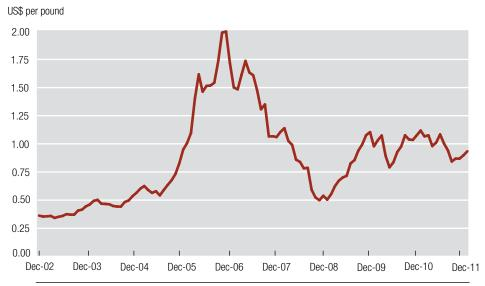


Figure 33. **Zinc Price** Source: Metalprices.com

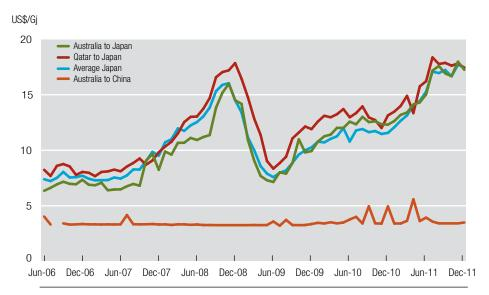


Figure 34. LNG Import Prices Source: Argus Monthly LNG (prices include freight and regassing)



Figure 35. Average LNG Import Prices Source: Argus Monthly LNG (prices include freight and regassing)

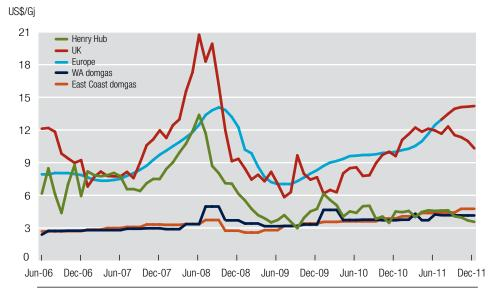


Figure 36. Average Natural Gas Prices Source: Argus Monthly LNG, EnergyQuest and DMP

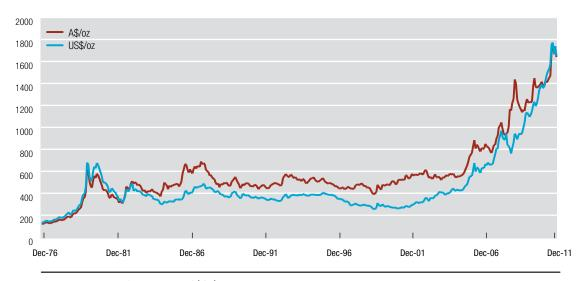


Figure 37. Historic Gold Prices, US\$/A\$ per ounce Source: World Gold Council, Perth Mint and London PM Fix

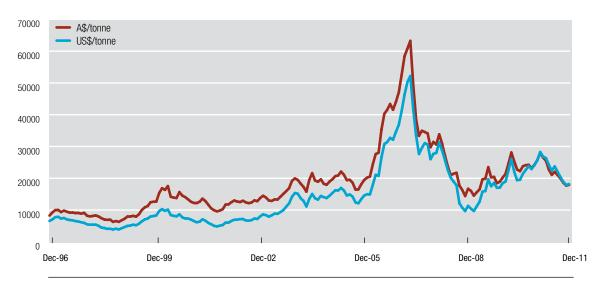


Figure 38. Historic Nickel Prices Source: LME

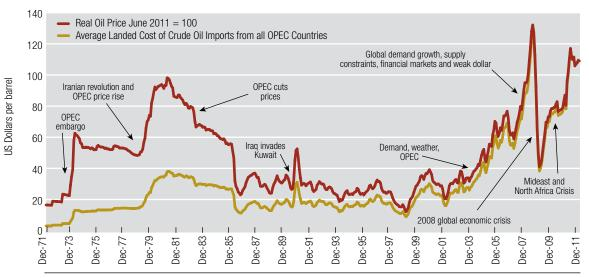


Figure 39 | Historic Oil Prices Source: Energy Information Administration, US Department of Energy, DMP

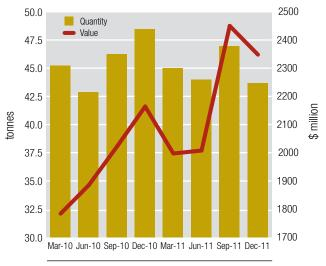


Figure 40. Gold Quantity and Value by Quarter

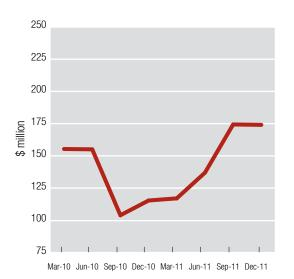


Figure 42. **Heavy Mineral Sands Value by Quarter** 

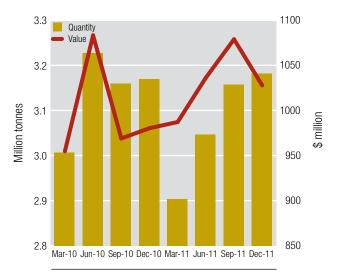


Figure 44. Alumina Quantity and Value by Quarter Source: DMP

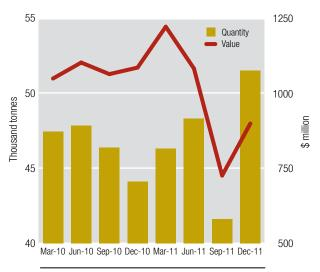


Figure 41. Nickel Quantity and Value by Quarter

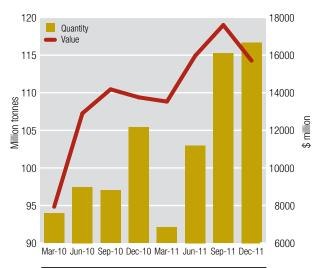


Figure 43. Iron Ore Quantity and Value by Quarter

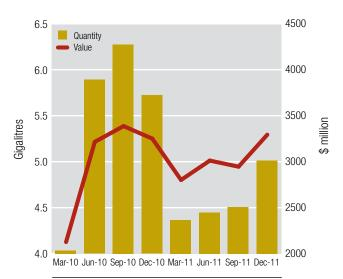


Figure 45. Crude Oil and Condensate

Quantity and Value by Quarter Source: DMP

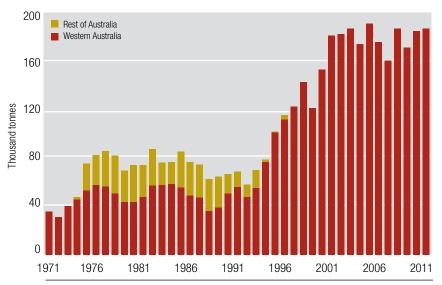


Figure 46. Nickel Quantity Source: DMP and BREE

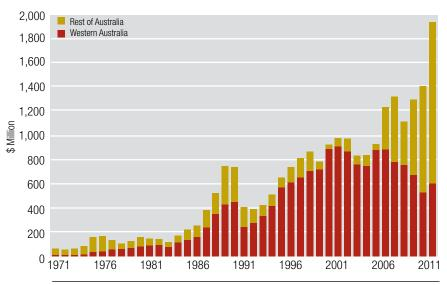


Figure 47. **Heavy Mineral Sands Value of Production**Includes Ilmenite, Leucoxene, Upgraded Ilmenite, Rutile, Zircon and Monazite
Source: DMP and BREE

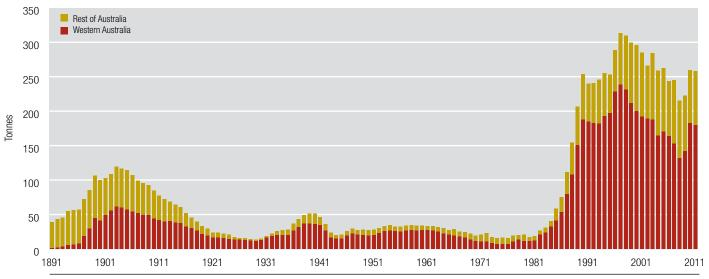


Figure 48. Gold Production Source: DMP and BREE

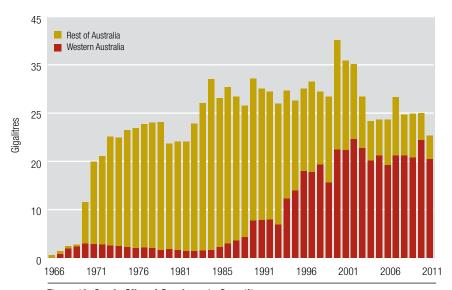


Figure 49. Crude Oil and Condensate Quantity  ${\sf Source:DMP}$  and  ${\sf BREE}$ 

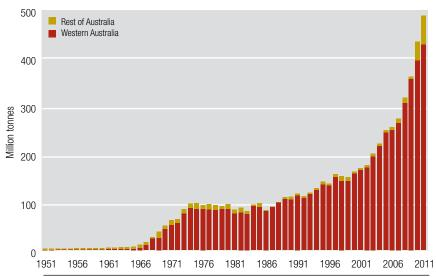


Figure 50. Iron Ore Quantity Source: DMP and BREE

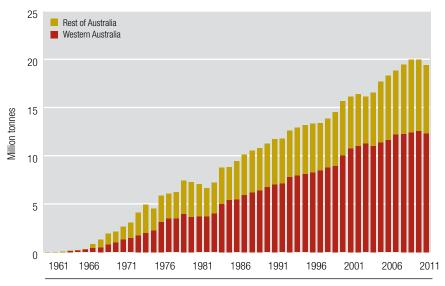


Figure 51. Alumina Quantity Source: DMP and BREE

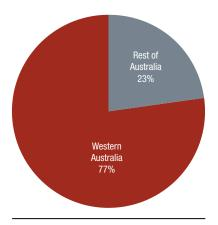


Figure 52. Crude Oil and Condensate
Production 2011 Source: Energy Quest

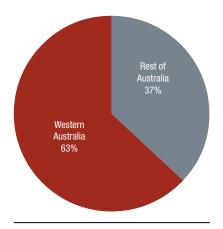


Figure 53. **Natural Gas Production 2011**Source: Energy Quest (Data includes LNG feedstock)

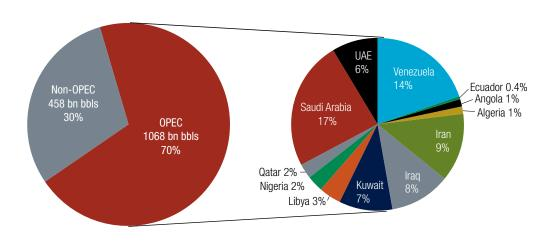


Figure 54. OPEC Share of World Crude Oil Reserves Source: BP World Energy Statistics 2011

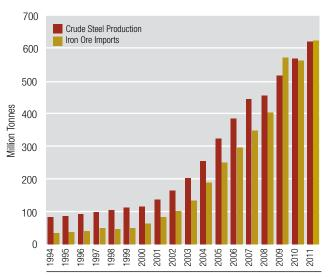


Figure 55. China's Crude Steel Production and Iron Ore Imports
Source: TEX Report and Interfax China Ltd

**TABLE 2. MINERAL TENEMENTS IN FORCE 1978 ACT** 

	2006	6-07	2007-08		2008-09		2009-10		2010-11	
	Number	000 ha	Number	000 ha	Number	000 ha	Number	000 ha	Number	000 ha
Prospecting Licences	5,376	682	6,260	800	7,110	913	7,032	890	7,106	897
Exploration Licences	4,766	40,031	5,427	51,790	4,959	42,367	5,297	44,123	6,050	52,205
Mining Leases	5,090	1,824	5,475	2,036	5,618	2,065	5,764	2,125	5,845	2,233
Other	3,629	3,248	3,678	4,119	2,512	3,477	2,884	4,541	2,995	4,926
Mineral Claims & Other 1904 Act	186	21	186	21	186	21	186	21	186	21
Total	19,047	45,806	21,026	58,766	20,385	48,843	21,163	51,700	22,182	60,282

Source: DMP

TARLE 3 PETROLEI	

Legislation	Title Type	Title	Area	Blocks	Number of Titles
Offshore Petroleum and G	reenhouse Gas Storage Act,	392,263.7515 km²	5,807	254	
	Access Authority	0.0000 km <sup>2</sup>	931	18	
	Exploration Permit		364,558.7200 km <sup>2</sup>	4,590	136
	Infrastructure Licence		6.4000 km <sup>2</sup>	0	2
	Pipeline Licence		823.7430 km		23
	Production Licence		13,652.5115 km <sup>2</sup>	170	46
	Retention Lease		8,302.5800 km <sup>2</sup>	107	27
	Special Prospecting Author	rity	5,743.5400 km <sup>2</sup>	9	2
Petroleum (Submerged La	nds) Act, 1982		38,903.7250 km <sup>2</sup>	121	44
	Access Authority		0.0000 km <sup>2</sup>	3	1
	Exploration Permit		35,783.9050 km <sup>2</sup>	69	5
	Pipeline Licence		614.9500 km		23
	Production Licence		1,958.3000 km <sup>2</sup>	28	9
	Retention Lease		1,161.5200 km <sup>2</sup>	21	6
Petroleum and Geotherma	l Energy Resources Act, 196	67	310,771.3726 km <sup>2</sup>	3,963	146
	Access Authority		0.0000 km <sup>2</sup>	3	1
	Access Authority to Deviat	ed Well	0.0000 km <sup>2</sup>	0	4
	Drilling Reservation		546.5000 km <sup>2</sup>	7	2
	Exploration Permit		243,014.3020 km <sup>2</sup>	2,981	74
	Geothermal Exploration Pe	ermit	62,739.6414 km <sup>2</sup>	887	43
	Petroleum Lease		260.1000 km <sup>2</sup>	9	1
	Production Licence		2,921.8580 km <sup>2</sup>	47	15
	Retention Lease		411.8900 km²	8	5
	Special Prospecting Autho Acreage Option	rity with	877.0812 km²	21	1
Petroleum Pipelines Act, 1	969		5,999.7210 km		80
	Pipeline Licence		5,999.7210 km		80
			741,938.8491 km²	9,891	524

TABLE 4. QUANTITY AND VALUE OF MINERALS AND PETROLEUM

		CALENDAR YEAR 2010		CALENDAR	YEAR 2011
COMMODITY	UNIT	QUANTITY	VALUE	QUANTITY	VALUE
ALUMINA	t	12,563,285	3,984,503,900	12,291,484	4,127,281,377
BASE METALS					
Copper Metal	t	153,856 (r)	1,286,698,380 (r)	145,879	1,191,740,968
Lead Metal	t	52,628 (r)	120,360,186 (r)	8,328	19,493,931
Zinc Metal	t	81,515 (r)	191,884,136 (r)	73,080	146,570,746
TOTAL BASE METALS			1,598,942,702 (r)		1,357,805,645
CHROMITE	t	73,535 (r)	n/a	96,573	n/a
CLAYS		67,834	1,255,153	63,336	1,408,751
COAL	t	6,998,521 (r)	319,115,460 (r)	6,981,908	283,529,571
CONSTRUCTION MATERIALS					
Aggregate	t	2,367,977 (r)	57,783,933 (r)	2,579,882	55,864,918
Gravel	t	124,506 (r)	1,021,717 (r)	274,613	1,859,238
Rock	t	449,224 (r)	7,668,172 (r)	303,452	2,917,833
Sand	t	3,818,958 (r)	29,911,942 (r)	5,519,273	43,849,409
TOTAL CONSTRUCTION MATERIALS			96,385,765 (r)		104,491,398
DIAMONDS	ct	14,416,656	345,543,721 (r)	8,043,092	292,881,604
DIMENSION STONE		5,162	728,675	10,126	504,149
GEM & SEMI-PRECIOUS STONES	kg	508,984	364,163 (r)	167,632	140,307
GOLD	kg	182,848 (r)	7,846,342,927 (r)	179,615	8,794,846,929
GYPSUM	t	892,256 (r)	16,828,178 (r)	359,766	5,935,567
HEAVY MINERAL SANDS					
Garnet	t	196,839	n/a	308,139	n/a
Ilmenite	t	497,715 (r)	66,691,050 (r)	415,440	60,306,243
Leucoxene	t	33,353 (r)	15,412,925 (r)	24,772	14,361,119
Zircon	t	333,469 (r)	229,840,510 (r)	221,298	210,194,042
Other	t		217,696,033 (r)		317,492,603
TOTAL HEAVY MINERAL SANDS			529,640,518 (r)		602,354,007
IRON ORE	t	393,852,473 (r)	48,758,745,605 (r)	427,038,194	62,786,384,297
LIMESAND-LIMESTONE- DOLOMITE	t	3,855,381 (r)	22,740,018 (r)	3,600,211	28,760,618

		CALENDAF	R YEAR 2010	CALENDAR	YEAR 2011
COMMODITY	UNIT	QUANTITY	VALUE	QUANTITY	VALUE
MANGANESE ORE	t	579,298 (r)	421,520,074 (r)	789,281	375,840,317
NICKEL INDUSTRY					
Cobalt	t	3,852 (r)	168,946,924 (r)	3,851	128,161,953
Nickel	t	185,738 (r)	4,294,247,043 (r)	187,715	3,923,463,272
Palladium and Platinum By-Product	kg	781	8,225,481	445	8,185,694
TOTAL NICKEL INDUSTRY			4,471,419,448 (r)		4,059,810,919
PETROLEUM					
Condensate	kl	7,215,589	3,705,433,478	6,282,227	4,087,399,938
Crude Oil	kl	14,726,104	8,247,309,631	12,113,959	7,938,292,133
LNG	t	16,527,193	8,754,682,474	16,031,149	9,344,019,455
LPG - Butane and Propane	t	988,724	763,328,435	861,480	745,879,960
Natural Gas	'000m³	9,226,158	1,391,169,679	8,869,413	1,421,126,106
TOTAL PETROLEUM			22,861,923,696		23,536,717,592
SALT	t	11,540,128 (r)	386,668,816 (r)	12,246,224	335,770,893
SILICA-SILICA SAND	t	422,611 (r)	12,544,042 (r)	479,904	15,439,625
SILVER	kg	113,062 (r)	78,396,048 (r)	85,113	86,071,958
TIN-TANTALUM-LITHIUM	t	326,969	93,312,253	0	177,625,009
OTHER (Includes Feldspar, Red Oxide, Spongolite and Talc)	t		64,578,015 (r)		75,067,574
TOTAL VALUE			91,911,499,178 (r)		107,048,668,106

Note: Quantities used in this table only apply to Minerals and Petroleum covered by the *Mining Act 1978*, the *Petroleum Act 1967*, the *Petroleum (Submerged Lands) Act 1982* and relevant State Agreement Acts.

### (r) Revised from previous edition

n/a Breakdown of chromite, feldspar, garnet, red oxide, talc, spodumene and tantalite not available.

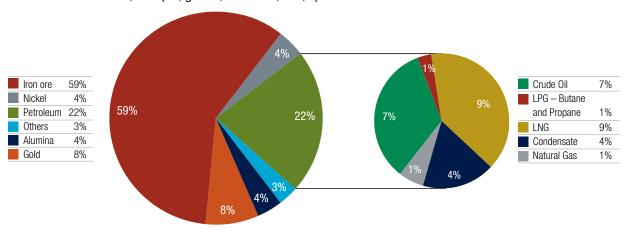


Figure 56. **Sales by Commodity 2011 Total \$107 billion** Source: DMP

TABLE 5. QUANTITY AND VALUE OF SELECTED MAJOR COMMODITIES

		2002		20	03	20	04	2005	
	Unit	Quantity	Value \$M						
ALUMINA	Mt	11.00	3,339.25	11.23	3,140.48	10.99	3,178.95	11.35	3,655.84
BASE METALS									
Copper Metal	kt	64.29	145.49	58.78	145.09	42.68	160.94	83.88	434.71
Lead Metal	kt	70.40	32.69	56.49	24.32	1.17	0.31	30.27	41.17
Zinc Metal	kt	218.80	173.06	174.55	139.73	51.78	57.78	63.61	118.91
TOTAL BASE METALS			351.24		309.15		219.03		594.79
COAL	Mt	6.26	266.40	6.03	266.41	6.31	281.91	6.41	283.26
COBALT	kt	4.70	119.0	5.17	145.04	4.55	262.2	4.59	166.95
DIAMONDS	M ct	34.37	650.34	35.48	661.86	24.23	414.81	34.31	740.15
GOLD	t	188.86	3,460.87	187.50	3,364.96	164.42	2,940.98	169.83	3,146.54
HEAVY MINERAL SANDS									
Ilmenite	Mt	0.85	131.26	0.86	110.46	0.76	87.94	0.67	74.00
Rutile	kt	125.41	102.66	123.63	80.28	112.93	69.02	100.45	63.79
Zircon	kt	369.92	246.74	420.55	242.10	414.07	265.07	416.92	329.80
Other HMS			375.21		327.91		327.05		412.78
TOTAL HEAVY MINERAL SANDS			855.87		760.75		749.08		880.37
IRON ORE	Mt	171.77	5,064.62	194.75	5,061.06	215.85	6,173.16	244.64	11,308.57
MANGANESE ORE	kt	578.39	75.63	587.84	65.18	593.68	106.48	785.01	184.39
NICKEL METAL	kt	183.00	2,242.55	190.21	2,680.24	174.70	3,261.21	191.71	3,484.39
PETROLEUM									
Condensate	Gl	6.88	1,928.58	6.39	1,765.46	5.94	2,011.14	5.88	2,576.86
Crude oil	Gl	15.29	4,502.72	14.12	4,034.63	12.25	4,211.56	13.18	6,168.82
LNG *	Btu 10 <sup>12</sup>	394.11	2,791.22	408.27	2,874.61	454.12	3,150.81	11.03	4,320.27
LPG - Butane **	kt	458.15	197.56	425.20	182.83	398.84	189.28	870.73	544.22
LPG - Propane	kt	357.41	165.88	319.97	142.72	322.85	151.13		
Natural Gas	Gm³	7.75	650.20	8.11	690.45	7.71	655.46	7.41	661.61
TOTAL PETROLEUM			10,236.16		9,690.71		10,369.39		14,397.85
SALT	Mt	9.17	250.53	9.75	197.01	10.40	185.08	11.48	213.78
OTHER			389.16		343.08		353.17		579.55
TOTAL			27,301.57		26,685.93		28,495.43		39,452.04

<sup>\*</sup> Expressed in million tonnes from 2005 onwards

<sup>\*\*</sup> LPG Butane and Propane combined from 2005 onwards and expressed in million tonnes

20	06	20	07	20	08	20	09	20	10	20	11
Quantity	Value \$M										
11.87	4,767.05	12.17	4,704.33	12.25	4,901.12	12.42	3,593.46	12.56	3,984.50	12.29	4,127.28
99.96	917.78	119.41	1,018.75	129.53	1,041.60	149.04	992.51	153.86	1,286.70	145.88	1,191.74
74.85	130.61	42.02	115.57	13.78	32.61	22.76	46.32	52.63	120.36	8.33	19.49
138.84	607.12	180.73	685.54	156.01	329.13	101.65	213.80	81.52	191.88	73.08	146.57
	1,655.50		1,819.86		1,403.34		1,252.62		1,598.94		1,357.81
7.25	317.90	5.81	265.15	6.73	305.50	6.56	308.16	7.00	319.12	6.98	283.53
5.13	220.4	4.73	343.08	4.78	378.7	4.34	182.76	3.85	168.9	3.85	128.16
17.07	446.90	23.54	555.02	21.24	490.71	11.90	231.80	14.42	345.54	8.04	292.88
163.84	4,234.61	152.69	4,073.29	131.82	4,391.32	146.43	5,814.75	182.85	7,846.34	179.61	8,794.85
0.74	84.44	0.73	79.80	0.60	76.95	0.46	63.50	0.50	66.69	0.42	60.31
102.21	64.39	92.92	56.30	n/a	n/a	n/a	n/a	n/a	n/a	n/a	n/a
370.18	358.82	289.88	263.93	356.39	309.50	253.50	214.49	333.47	229.84	221.30	210.19
	376.01		380.25		411.44		394.39		233.11		331.85
	883.67		780.28		797.89		672.37		529.64		602.35
250.40	14,751.69	264.45	16,165.25	305.72	31,896.03	356.07	28,149.03	393.85	48,758.75	427.04	62,786.38
906.68	195.25	430.45	185.71	270.71	n/a	630.32	282.39	579.30	421.52	789.28	375.84
175.18	5,844.17	161.01	6,958.08	187.79	4,059.16	171.18	3,373.73	185.74	4,294.25	187.71	3,923.46
5.61	2,940.19	5.86	3,236.76	5.73	3,512.42	7.49	3,232.73	7.22	3,705.43	6.28	4,087.40
11.95	6,602.75	13.20	7,384.29	13.32	9,737.62	11.25	5,505.45	14.73	8,247.31	12.11	7,938.29
11.96	4,550.76	12.38	4,448.58	12.38	8,157.48	15.25	6,320.74	16.53	8,754.68	16.03	9,344.02
862.23	613.83	893.91	686.64	764.67	731.50	950.52	612.78	988.72	763.33	861.48	745.88
8.36	816.67	9.17	1,002.47	8.50	1,191.44	9.31	1,156.24	9.23	1,391.17	8.87	1,421.13
	15,524.20		16,758.73		23,330.46		16,827.94		22,861.92		23,536.72
10.72	241.64	10.39	229.60	11.49	276.72	10.06	447.59	11.54	386.67	12.25	335.77
	605.10		638.27		833.74		397.41		395.36		879.47
	49,492.86		53,290.94		73,064.70		61,533.99		91,911.50		107,048.67

# TABLE 6. VALUE OF MINERALS AND PETROLEUM BY REGION BY LOCAL GOVERNMENT AREA

Pilbara Region	2011 Value
East Pilbara	40,131,860,964
Ashburton	21,654,012,317
Roebourne and Karratha	135,540,662
Port Hedland and Marble Bar	743,891,955
Total	62,665,305,898

Offshore Petroleum	23,495,023,785
--------------------	----------------

Goldfields-Esperance Region	
Leonora	2,103,155,688
Coolgardie	2,824,844,426
Kalgoorlie-Boulder	2,185,449,246
Laverton	1,249,339,644
Menzies	170,056,000
Dundas	82,662,200
Ravensthorpe	53,579,928
Esperance	245,843
Total	8,669,332,974

Peel Region	
Waroona	3,025,495,524
Boddington	2,365,795,901
Total	5,391,291,425

Mid West Region	
Wiluna and Three Springs	992,805,869
Mullewa and Murchison	558,784,049
Yalgoo and Carnamah	494,754,081
Meekatharra and Morawa	349,233,952
Irwin and Northampton	102,059,314
Coorow and Geraldton	39,086,952
Perenjori and Sandstone	157,373
Total	2,536,881,590

Wheatbelt Region	2011 Value
Yilgarn	1,354,254,599
Kondinin and Northam	613,486,745
Dandaragan and Koorda	318,095,962
Lake Grace, Westonia and Wyalkatchem	115,594,549
Dalwallinu and Kellerberrin	15,507,993
Gingin and Moora	4,015,095
Total	2,420,954,943

Kimberley Region	
Derby-West Kimberley	590,707,811
Halls Creek	282,913,770
Wyndham-East Kimberley	280,060,441
Broome	5,599,608
Total	1,159,281,630

South West Region	
Bridgetown-Greenbushes, Capel and Collie	449,715,481
Bunbury, Dardanup and Manjimup	96,315,554
Total	546,031,035

Gascoyne Region	
Carnarvon	81,347,929
Exmouth, Shark Bay and Upper Gascoyne	36,421,561
Total	117,769,490

Perth Metropolitan Region	
Wanneroo	16,029,354
Kalamunda and Swan	8,854,737
Cockburn, Kwinana and Rockingham	15,077,572
Total	39,961,663

Great Southern Region	
Albany, Denmark and Plantagenet	6,833,674

# TABLE 7. VALUE OF MINERALS AND PETROLEUM BY REGION BY COMMODITY

Pilbara Region	2011 Value
Iron Ore	60,299,259,089
Gold and Silver	1,006,350,527
Copper	643,177,118
Manganese and Salt	585,203,389
Construction Materials	71,714,696
Tantalite, Tin and Gems	59,601,079
Total	62,665,305,898

Offshore Petroleum	
Crude Oil and Condensate	12,004,239,925
Liquefied Natural Gas	9,344,019,455
Natural Gas	1,400,884,445
LPG Butane and Propane	745,879,960
Total	23,495,023,785

Goldfields-Esperance Region	
Gold	5,618,501,516
Nickel, Platinum and Palladium	2,786,240,699
Cobalt	113,771,995
Copper	73,610,886
Silver	32,223,283
Spodumene, Tantalite and Zinc	29,413,409
Gypsum and Limesand	8,946,604
Construction Materials and Gems	6,624,582
Total	8,669,332,974

Peel Region	
Alumina	4,127,281,377
Gold.Silver and Copper	1,264,010,048
Total	5,391,291,425

Mid West Region	
Gold	788,231,628
Iron ore	719,168,233
Nickel and Talc	384,185,234
Copper, Lead and Zinc	373,452,656
Heavy Mineral Sands, Chromite	196,256,769
Crude Oil and Condensate	19,479,930
Silver	31,541,144
Natural Gas	20,241,661
Other	4,324,335
Total	2,536,881,590

Wheatbelt Region	2011 Value
Iron ore	1,193,739,331
Nickel, Copper and Salt	622,235,128
Gold and Silver	279,726,642
Gypsum and Heavy Mineral Sands	319,888,044
Silica, Sand and Limesand-Limestone	5,365,798
Total	2,420,954,943

Kimberley Region	
Iron Ore	574,217,644
Nickel, Copper, Cobalt and Crude	221,338,530
Gold, Silver and Diamonds	356,302,578
Other	7,422,878
Total	1,159,281,630

South West Region	
Coal	283,529,571
Heavy Mineral Sands and Spodumene	262,136,047
Other	365,417
Total	546,031,035

Gascoyne Region	
Salt and Gems	116,452,765
Gypsum and Limesand-Limestone	1,205,393
Construction Materials	111,332
Total	117,769,490

Perth Metropolitan Region	
Construction Materials, Silica Sand,	
Limesand-Limestone	39,961,663

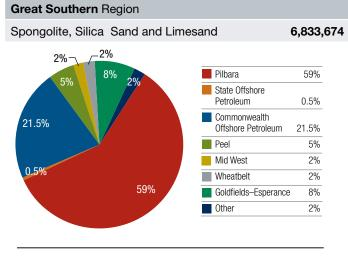


Figure 57. Value of Minerals and Petroleum by Region 2011 Total \$107 billion Source: DMP

TADIEO	DECEIDTE	2010 AND 2011
IADLE 0.		ZUTU AND ZUTT

	2010	2011	2011 Growth	
Commodity	Total A\$	Total A\$	A\$	%
Alumina	64,564,846	68,402,559	3,837,713	6
Diamonds	15,818,955	13,509,606	-2,309,349	(15)
Gold	175,689,113	210,970,385	35,281,272	20
Heavy Mineral Sands	24,355,874	19,222,523	-5,133,351	(21)
Iron Ore	2,394,704,119	3,785,119,525	1,390,415,406	58
Nickel	100,736,613	103,020,310	2,283,697	2
Petroleum	985,080,488	949,111,456	-35,969,032	(4)
Other	106,028,016	139,401,002	33,372,986	31
Total Revenue	3,866,978,023	5,288,757,366	1,421,779,343	37

Note: All Royalty Receipts above are only those paid into the State's Consolidated Revenue Fund during the period plus the State's share of the North West Shelf project royalty payments. It does not include royalty receipts collected on behalf of the Commonwealth.

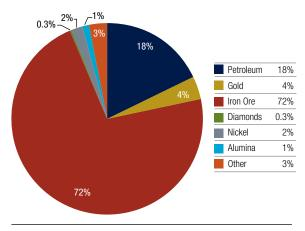


Figure 58. Royalty Receipts 2011
Total \$5.3 Billion Source: DMP

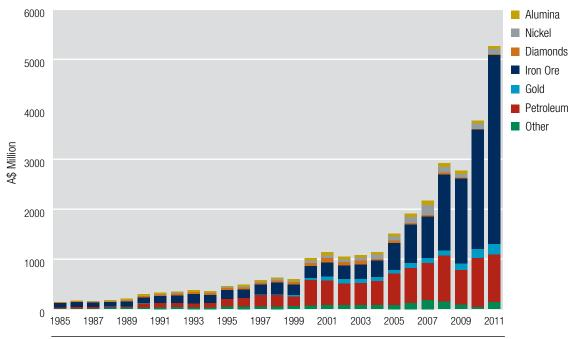


Figure 59. Royalty Receipts by Commodity Source: DMP

#### MINING EMPLOYMENT DATA SOURCES

The Department of Mines and Petroleum (DMP) collects mining employment data from monthly accident reports which are required to be submitted by all operating mines and companies carrying out exploration on mineral and mining leases under the *Mines Safety and Inspection Act 1994*. The Resources Safety Division's AXTAT reporting system identifies the number of direct employees and contractors (including exploration personnel) working on operating mining leases. In March 2008 legislation was introduced to capture exploration personnel working on greenfield sites.

Employment data collected and published by the Australian Bureau of Statistics (ABS) is classified using reference to the Australian and New Zealand Standard Industrial Classification (ANZSIC). This data is therefore not directly comparable with that collected by DMP.

Under ANZSIC guidelines not all mining employment is reflected in ABS's Mining industry classification. For example:

- Catering personnel working on mine sites are reflected in the Accommodation and Food Services classification and transport personnel (truck and train drivers) working on mine sites are reflected in the Postal and Warehousing industries.
- Contractors employed in site preparation and removing overburden at a mine site on a contract or fee basis are listed under Site Preparation Services.
- Employees engaged in liquefying natural gas, production of pig iron, hot briquetted iron, alumina, the smelting and refining of metals are included in Manufacturing.
- Employees providing geophysical surveying services on a contract or fee basis are included in Surveying and Mapping Services.

MINERAL/Company	Operating Site	2010	2011
BAUXITE – ALUMINA			
Doral Fused Materials Pty Ltd	Rockingham Fused Alumina Plant	96	101
Alcoa World Alumina Australia	Huntly	841	817
	Kwinana Alumina Refinery	1,331	1,314
	Pinjarra Refinery	1,561	1,658
	Wagerup Alumina Refinery	1,059	1,055
	Willowdale	402	327
Bauxite Resources Limited	Bindoon Bauxite Quarry	12	0
Worsley Alumina Pty Ltd	Boddington Bauxite	467	546
	Worsley Refinery	3,977	5,600
TOTAL BAUXITE – ALUMINA		9,746	11,418
BASE METALS			
Aditya Birla Minerals Ltd	Nifty	692	791
Jabiru Metals Ltd	Jaguar	296	348
Lennard Shelf Pty Ltd	Pillara	39	4
Magellan Metals Pty Ltd	Magellan	249	92
Minerals and Metals Group	Golden Grove	903	1,025
Sandfire Resources NL	DeGrussa Mine	0	320
Venturex Pilbara Pty Ltd	Whim Creek	20	21
TOTAL BASE METALS		2,199	2,601
COAL			
Griffin Coal Mining Co. Pty Ltd	Muja Open Cut	476	450
Wesfarmers Premier Coal Ltd	Premier	544	504
TOTAL COAL		1,020	954

DAMONDOS         Argyle Diamond Mines         1,183         1,627           Kimberley Diamond Company NL         Ellandaler/Kimberley Diamonds         316         312           North Australian Diamonds Limited         Wangarra Laboratory         1,60         312           ATOTAL DIAMONDS           TOTAL DIAMONDS           AT Minerals Ltd         Brightstar-Mikado         45         3.28           A June Australia Diamond Stamited         Agnew-Emu         40         44           Apples Gold Mining Company Psy Limited         Agnew-Emu         40         44           Appex Gold Ply Ltd         Wiluna Group         392         202           Auzer Resources Limited         Bullabiliting         5         23           Barrick Gold of Australia Ltd         Barrick Gold Project         57         60           Barrick Gold of Australia Ltd         Barrick Majornic West / Barrick Kanowna         74 <th>MINERAL/Company</th> <th>Operating Site</th> <th>2010</th> <th>2011</th>	MINERAL/Company	Operating Site	2010	2011
Kimberley Diamond Company NL         Ellendale/Kimberley Diamonds         316         312           North Australian Diamonds Limited         Wangarra Laboratory         1,000         1,943           TOTAL DIAMONS         ToTAL DIAMONS         1,000         1,943           GOLD         TOTAL DIAMONS         1,000         3           Al Minerals Ltd         Brightstar-Mikado         4,00         4,91           Appew Gold Mining Company Pty Limited         Agnew-Emu         408         4,91           Appew Gold Mining Company Pty Limited         Agnew-Emu         408         4,91           Appew Gold Mining Company Pty Limited         Agnew-Emu         408         4,91           Appew Gold Pty Ltd         William Group         352         262           Auzer Resources Limited         William Group         352         262           Auzer Resources Ltd         Higginsville Gold Project         577         607           Barrick Gold of Australia Ltd         Darid         455         480         83           Auzer Resources Ltd         Play Grany Smith         565         483         83         24         262         262         262         262         262         262         262         262         262         262	DIAMONDS			
North Australian Diamonds Limited         Wingarra Laboratory         1,50         1,93           TOTAL DIAMONDS         1,50         1,93           TOTAL DIAMONDS         1,50         1,93           TOTAL DIAMONDS         1         1,50         1,93           AT Minerals Ltd         Brightstar-Mikado         45         32           Agnew Gold Mining Company Pty Limited         Agnew Gold Annahi Australia Ltd         Sunise Dam         68         1,071           Apex Gold Pty Ltd         Bullabulling         5         22           Avoca Resources Limited         Higinaville Gold Project         577         600           Barrick Gold of Australia Ltd         Darlot         455         480           Barrick Gold of Australia Ltd         Granny Smith         655         483           Kalgoorile West / Barrick Kanowna         743         383         424           Lawlers         Barrick Gold of Australia Ltd         Central Norseman Group         26         20           Central Norseman Gold Corporation Ltd         Central Norseman Group         28         20         23           Central Norseman Gold Corporation Ltd         Central Norseman Group         28         20         23           Evolution Mining Ltd         Edna May Gold Projec	Argyle Diamond Mines Pty Ltd	Argyle Diamond Mine	1,183	1,627
TOTAL DIAMONDS         1,949           GOLD         COLD           GOLD         ST           At Minerals Ltd         Brightstar-Mikado         45         3.2           Agnew Gold Mining Company Pty Limited         Agnew Emu         408         4.91           Anpol Gold Ashanti Australia Ltd         Surrise Dama         0.9         5.7           Apex Gold Pty Ltd         Wilna Group         382         252           Auzea Resources Littled         Builabuiling         5.7         6.07           Barrick Gold of Australia Ltd         Builabuiling         5.7         6.07           Barrick Gold of Australia Ltd         Burlot         455         488           Barrick Gold of Australia Ltd         Burlot         455         883           Earlick Gold of Australia Ltd         Burlot         455         883           Barrick Gold Corporation Ltd         Kalagorie West / Barrick Kanowna         743         881           Central Norseman Gold Corporation Ltd         Central Norseman Group         286         308           Central Norseman Gold Corporation Ltd         Central Norseman Group         286         308           Evolution Mining Ltd         South Kall Operations         207         201 <th< td=""><td>Kimberley Diamond Company NL</td><td>Ellendale/Kimberley Diamonds</td><td>316</td><td>312</td></th<>	Kimberley Diamond Company NL	Ellendale/Kimberley Diamonds	316	312
COLD         AT Minerals Ltd         Brightstar-Mikado         3.6         3.2           Agnew Gold Mining Company Pty Limited         Agnew-Emu         408         401           Agnew Gold Mining Company Pty Limited         Sunrise Dam         988         1,071           Apex Gold Pty Ltd         Wiluna Group         328         252           Auzex Resources Limited         Bilabilling         5         23           Avoca Resources Ltd         Hill Spill Will Gold Project         475         480           Barrick Gold of Australia Ltd         Darlot         455         480           Barrick Gold of Australia Ltd         Barrick Scale Starrick Kanowna         743         831           Kalgoorile Kerst J Barrick Kanowna         743         831           Lawlers         Lawlers         444         689           Central Norseman Gold Corporation Ltd         Central Norseman Group         248         306           Crescent Gold Limited         Laverton Gold Project         207         233           Diora – HBJ Minerals Pty Ltd         South Kal Operations         20         20           Evolution Mining Ltd         Edna May Gold Project         20         10           Evolution Mining Ltd         Genemical Staller Group         21 <th< td=""><td>North Australian Diamonds Limited</td><td>Wangarra Laboratory</td><td>4</td><td>4</td></th<>	North Australian Diamonds Limited	Wangarra Laboratory	4	4
A1 Minerals Ltd         Brightstar-Mikado         45         32           Agnew Gold Mining Company Pty Limited         Agnew-Emu         408         404           AngloGold Ashanti Australia Ltd         Sunrise Dam         988         1.071           Apex Gold Pty Ltd         Willona Group         392         252           Apex Gold Pty Ltd         Willona Group         577         607           Barrick Gold of Australia Ltd         Higginsville Gold Project         577         607           Barrick Gold of Australia Ltd         Parlot         455         480           Granny Smith         655         853         480           Granny Smith         655         853         480           Granny Smith         655         853         480           Central Norseman Gold Corporation Ltd         Central Norseman Group         286         306           Crescent Gold Limited         Laveron Gold Project         207         231           Diora – HSJ Minerals Pty Ltd         Edna May Gold Project         136         123           Foundation Mining Ltd         Edna May Gold Project         136         53           Foundation Mining Ltd         Gene Miledels-Higginsville Plant         59         56           Fower Mining	TOTAL DIAMONDS		1,503	1,943
Agnew Gold Mining Company Pty Limited         Agnew-Emu         498         491           AngloGold Ashanti Australia Ltd         Sunise Dam         988         1,071           Tropicana         0         57           Apex Gold Pty Ltd         Wiluna Group         392         252           Auzex Resources Limited         Bullabiling         5         23           Avoca Resources Ltd         Higginsville Gold Project         57         607           Barrick Gold of Australia Ltd         Darlot         455         480           Barrick Gold of Australia Ltd         Darlot         455         480           Kalgoorlie West / Barrick Kanowna         743         831           Lawlers         Carlot Allorseman Gold Corporation Ltd         Central Norseman Gold Corporation Ltd         444         689           Central Norseman Gold Corporation Ltd         Central Norseman Gold Emited         200         233           Elona Mining Ltd         Edna May Gold Project         207         231           Elona Mining Mining Ltd         Edna May Gold Project         10         0           Elona May Gold Project         10         0         0           FMR Investments Pty Ltd         Greenfields-Higginsville Plant         79         56	GOLD			
AngloGold Ashanti Australia Ltd         Sunrise Dam         988         1,071           Topicana         0         57           Apex Gold Pty Ltd         Wilkuna Group         392         252           Avoca Resources Limited         Bullabulling         5         23           Avoca Resources Ltd         Higginsville Gold Project         577         607           Barrick Gold of Australia Ltd         Darlot         455         488           Barrick Gold of Australia Ltd         Granny Smith         655         488           Kalgoorlie West / Barrick Kanowna         743         831           Lawlers         366         424           Plutonic         444         689           Central Norseman Gold Corporation Ltd         Central Norseman Group         286         306           Crescent Gold Limited         Lawers of Gold Project         207         231           Evolution Mining Ltd         Edna May Gold Project         136         128           Evolution Mining Ltd         Edna May Gold Project         136         138           FMR Investments Pty Ltd         Greenfields-Higginsville Plant         69         136           FMR Investments Pty Ltd         Resentieds-Higginsville Plant         79         56 <td>A1 Minerals Ltd</td> <td>Brightstar-Mikado</td> <td>45</td> <td>32</td>	A1 Minerals Ltd	Brightstar-Mikado	45	32
Apex Gold Pty Ltd         Willuna Group         392         552           Apex Gold Pty Ltd         Willuna Group         392         552           Avoca Resources Limited         Bullabulling         5         23           Avoca Resources Ltd         Higginsville Gold Project         577         607           Barrick Gold of Australia Ltd         Darlot         455         480           Granny Smith         655         853           Kalgoorile West / Barrick Kanowna         743         331           Lawlers         366         424           Central Norseman Gold Corporation Ltd         Central Norseman Group         266         306           Crescent Gold Limited         Laverton Gold Project         207         231           Diora – HBJ Minerals Pty Ltd         South Kal Operations         200         233           Evolution Mining Ltd         Edna May Gold Project         102         0           Focus Minerals Ltd         Coolgardie Group         102         0           For Mount         6         53           For Mount         6         53           For Mount         6         6         53           For Mount         6         6         10	Agnew Gold Mining Company Pty Limited	Agnew-Emu	408	491
Apex Gold Pty Ltd         Willua Group         392         252           Auzex Resources Limited         Bullabulling         5         23           Avoca Resources Ltd         Higginsville Gold Project         577         607           Barrick Gold of Australia Ltd         Darfot         455         480           Barrick Gold of Australia Ltd         Darfot         455         480           Ganny Smith         655         853           Kalgoorlie West / Barrick Kanowna         743         831           Lawlers         366         424           Central Norseman Gold Corporation Ltd         Central Norseman Group         266         306           Central Norseman Gold Limited         Lawtern Gold Project         207         231           Diora – HBJ Minerals Pty Ltd         South Kal Operations         200         233           Evolution Mining Ltd         Edna May Gold Project         136         129           Focus Minerals Ltd         Coolgardie Group         102         0           Time Mile Hill         90         161         1           Time Mule Hill         90         161           Time Sullie Hill         90         161           Time Sullie Hill         90         161	AngloGold Ashanti Australia Ltd	Sunrise Dam	988	1,071
Auzex Resources Limited         Bullabulling         5         23           Avoca Resources Ltd         Higginsville Gold Project         577         607           Barrick Gold of Australia Ltd         Darlot         455         480           Barrick Gold of Australia Ltd         Granny Smith         655         480           Kalgoorlie West / Barrick Kanowna         743         831           Lawlers         386         424           Central Norseman Gold Corporation Ltd         Central Norseman Group         266         306           Crescent Gold Limited         Lawerton Gold Project         207         231           Diora – HBJ Minerals Pty Ltd         South Kall Operations         200         233           Evolution Mining Ltd         Edna May Gold Project         136         129           Focus Minerals Ltd         Coolgardie Group         102         0           The Mount         66         53         135           FMR Investments Pty Ltd         Greenfields-Higginsville Plant         79         56           Golden Stallion Resources Pty Ltd         Minjar Gold Project         23         0           Haoma Mining Lt         Bamboo Creek         6         10           Integra Mining Ltd         Randali		Tropicana	0	57
Avoca Resources Ltd         Higginsville Gold Project         577         607           Barrick Gold of Australia Ltd         Darlot         455         480           Granny Smith         655         853           Kalgoorlie West / Barrick Kanowna         743         831           Lawlers         386         424           Plutonic         444         689           Central Norseman Gold Corporation Ltd         Central Norseman Group         286         306           Crescent Gold Limited         Laverton Gold Project         207         231           Diora – HBJ Minerals Pty Ltd         South Kal Operations         200         233           Evolution Mining Ltd         Edna May Gold Project         136         129           Focus Minerals Ltd         Coolgardie Group         102         0           The Mount         6         53         7         135           FMR Investments Pty Ltd         Greenfields-Higginsville Plant         79         56           Golden Stallion Resources Pty Ltd         Minjar Gold Project         20         51           Haoma Mining NL         Barnboo Creek         6         10           Integra Mining Ltd         Randalls         214         167           In	Apex Gold Pty Ltd	Wiluna Group	392	252
Barrick Gold of Australia Ltd         Darlot         456         480           Granny Smith         655         853           Kalgoorlie West / Barrick Kanowna         374         834           Lawlers         386         424           Plutonic         444         689           Central Norseman Gold Corporation Ltd         Central Norseman Group         286         306           Crescent Gold Limited         Laverton Gold Project         207         231           Diora – HBJ Minerals Pty Ltd         South Kal Operations         200         233           Evolution Mining Ltd         Edna May Gold Project         136         129           Focus Minerals Ltd         Coolgardie Group         102         0           The Mount         6         53         176         135           FMR Investments Pty Ltd         Grodn Sirdar Project         9         161         53           FMR Investments Pty Ltd         Minjar Gold Project         23         0         6         10           Hall Integral Mining NL         Barnboo Creek         6         10         10         1         1         7         1         15         1         1         7         1         1         7         1	Auzex Resources Limited	Bullabulling	5	23
Granny Smith         655         853           Kalgoorlie West / Barrick Kanowna         743         381           Kalgoorlie West / Barrick Kanowna         743         381           Agental Norseman Gold         244         484           Central Norseman Gold Corporation Ltd         Central Norseman Group         286         306           Crescent Gold Limited         Laverton Gold Project         207         231           Diora – HBJ Minerals Pty Ltd         Edna May Gold Project         136         123           Evolution Mining Ltd         Edna May Gold Project         136         123           Focus Minerals Ltd         Coolgardie Group         102         0           The Mount         6         53           The Mount         6         6           Golden Stallion Resources Pty Ltd         Minar Gold Project         23         0           Golden Stallion Resources Pty Ltd         Minjar Gold Project         23         0           Interpal Mining	Avoca Resources Ltd	Higginsville Gold Project	577	607
Kalgoorlie West / Barrick Kanowna         743         831           Lawlers         386         424           Lawlers         386         424           Lawlers         386         424           Piutonic         444         689           Central Norseman Gold Corporation Ltd         Central Norseman Group         286         306           Crescent Gold Limited         Laverton Gold Project         207         231           Biona – HBJ Minerals Pty Ltd         South Kal Operations         200         233           Evolution Mining Ltd         Edna May Gold Project         102         0           Focus Minerals Ltd         Coolgardie Group         102         0           The Mount         6         53           The Mount         6         53           FMR Investments Pty Ltd         Greenfields-Higginsville Plant         79         56           Golden Stallion Resources Pty Ltd         Minjar Gold Project         23         0           Haboma Mining NL         Bamboo Creek         6         10           Integra Mining Ltd         Randalls         214         167           Integra Mining Ltd         Randalls         214         167           Integra Mining Ltd	Barrick Gold of Australia Ltd	Darlot	455	480
Lawlers         386         424           Plutonic         444         689           Central Norseman Gold Corporation Ltd         Central Norseman Group         286         306           Crescent Gold Limited         Laverton Gold Project         207         233           Diora – HBJ Minerals Pty Ltd         South Kal Operations         200         233           Evolution Mining Ltd         Edna May Gold Project         136         129           Focus Minerals Ltd         Golar die Group         102         0           The Mount         6         533         155         156           FMR Investments Pty Ltd         Three Mile Hill         90         161         161         150         156         53         135         156         153         155         156         156         153         156         156         153         156         156         153         156         156         153         156         156         153         156         156         153         156         156         153         156         156         153         156         156         153         156         156         153         156         156         153         156         156 <td< td=""><td></td><td>Granny Smith</td><td>655</td><td>853</td></td<>		Granny Smith	655	853
Central Norseman Gold Corporation Ltd         Central Norseman Group         444         689           Cencent Gold Limited         Laverton Gold Project         207         231           Diora – HBJ Minerals Pty Ltd         South Kal Operations         200         233           Evolution Mining Ltd         Edna May Gold Project         136         129           Focus Minerals Ltd         Coolgardie Group         102         0           Female         Three Mile Hill         90         161           FMR Investments Pty Ltd         Greenfields-Higginsville Plant         79         56           Golden Stallion Resources Pty Ltd         Minigar Gold Project         23         0           Golden Stallion Resources Pty Ltd         Minigar Gold Project         23         0           Haoma Mining NL         Bamboo Creek         6         10           Integra Mining Ltd         Randalls         214         167           Integra Mining Ltd         Randalls         214         167           Integra Mining Ltd         Randalls         214         167           Integra Mining Ltd         Burnakura         1         7           Kalgoorile Onsolidated Gold Mines         Golden Mile - Super Pit         1,578         1,382		Kalgoorlie West / Barrick Kanowna	743	831
Central Norseman Gold Corporation Ltd         Central Norseman Group         286         308           Crescent Gold Limited         Laverton Gold Project         207         231           Diora – HBJ Minerals Pty Ltd         South Kal Operations         200         233           Evolution Mining Ltd         Edna May Gold Project         136         129           Focus Minerals Ltd         Coolgardie Group         102         0           The Mount         6         53           The Mile Hill         90         161           Tindals         57         135           FMR Investments Pty Ltd         Greenfields-Higginsville Plant         79         56           Golden Stallion Resources Pty Ltd         Minjar Gold Project         23         0           Golden Stallion Resources Pty Ltd         Minjar Gold Project         23         0           Hacma Mining NL         Bamboo Creek         6         10           Integra Mining Ltd         Bandalls         214         167           Integra Mining Ltd         Bandalls         214         167           Kalgoorile Mining Company (Bullant) Pty Ltd         Burnakura         1         7           Kalgoorile Mining Company (Bullant) Pty Ltd         Bullant Mine         2		Lawlers	386	424
Crescent Gold Limited         Laverton Gold Project         207         231           Diora – HBJ Minerals Pty Ltd         South Kal Operations         200         233           Evolution Mining Ltd         Edna May Gold Project         136         129           Focus Minerals Ltd         Coolgardie Group         102         0           Focus Minerals Ltd         Coolgardie Group         102         0           Focus Minerals Ltd         Coolgardie Group         102         0           The Mount         6         53         3           The Mount         6         53         3           The Mount         6         53         3         10           For Miller Hill         90         161         1         1         57         135         5         135         16         16         10         10         16         16         10         10         10         10         10         10         10         10		Plutonic	444	689
Diora – HBJ Minerals Pty Ltd         South Kal Operations         200         233           Evolution Mining Ltd         Edna May Gold Project         136         129           Focus Minerals Ltd         Coolgardie Group         102         0           The Mourt         6         53           Three Mille Hill         90         161           Tindals         57         135           FMR Investments Pty Ltd         Greenfields-Higginsville Plant         79         56           Golden Stallion Resources Pty Ltd         Minjar Gold Project         23         0           Golden Stallion Resources Pty Ltd         Minjar Gold Project         23         0           Haoma Mining NL         Bamboo Creek         6         10           Integra Mining Ltd         Randalls         214         167           Intregrid Minerals Ltd         Paulsens         86         0           Minerals Ltd         Burnakura         1         7           Kalgoorlie Consolidated Gold Mines         Gold mille – Super Pit         1,578         1,832           Kalgoorlie Mining Company (Bullant) Pty Ltd         Bullant Mine         0         0         0           Kalgoorlie Mining Company (Bullant) Pty Ltd         Bullant Mine         1	Central Norseman Gold Corporation Ltd	Central Norseman Group	286	306
Evolution Mining Ltd         Edna May Gold Project         136         129           Focus Minerals Ltd         Coolgardie Group         102         0           The Mount         6         53           Three Mile Hill         90         161           Tindals         57         135           FMR Investments Pty Ltd         Greenfields-Higginsville Plant         79         56           Golden Stallion Resources Pty Ltd         Minjar Gold Project         23         0           Haoma Mining NL         Bamboo Creek         6         10           Integra Mining Ltd         Randalls         214         167           Intrepid Mines Limited         Paulsens         86         0           Jinka Minerals Ltd         Burnakura         1         7           Kalgoorlie Consolidated Gold Mines         Golden Mile – Super Pit         1,578         1,832           Kalgoorlie Mining Company (Bullant) Pty Ltd         Bullant Mine         24         22           Kalgoorlie Mining Company (Bullant) Pty Ltd         Frogs Legs Group         245         222           Minjar Gold Pty Ltd         Meekatharra – Bluebird         2         4           Mercator Gold Australia Pty Ltd         Minjar Gold Project         21         24	Crescent Gold Limited	Laverton Gold Project	207	231
Focus Minerals Ltd         Coolgardie Group         102         0           The Mount         6         53           Three Mile Hill         90         161           Tindals         57         135           FMR Investments Pty Ltd         Greenfields-Higginsville Plant         77         156           Golden Stallion Resources Pty Ltd         Minjar Gold Project         23         0           Golden Stallion Resources Pty Ltd         Minjar Gold Project         23         0           Haoma Mining NL         Bamboo Creek         6         10           Integra Mining Ltd         Randalls         214         167           Integra Mining Ltd         Randalls         214         167           Integra Mining Ltd         Bulsens         86         0           Jinka Minerals Ltd         Burnakura         1         7           Kalgoorlie Onsoildated Gold Mines         Golden Mile – Super Pit         1,578         1,832           Kalgoorlie Consoildated Gold Mines         Golden Mile – Super Pit         1,578         1,832           Kalgoorlie Mining Company (Bullant) Pty Ltd         Bullant Mine         0         5           La Mancha Resources Australia Pty Ltd         Meckatharra – Bluebird         2         4	Diora - HBJ Minerals Pty Ltd	South Kal Operations	200	233
The Mount         6         53           Three Mile Hill         90         161           Tindals         57         135           FMR Investments Pty Ltd         Gerenfields-Higginsville Plant         79         56           Golden Stallion Resources Pty Ltd         Gordon Sirdar Project         0         51           Golden Stallion Resources Pty Ltd         Minjar Gold Project         23         0           Haoma Mining NL         Bamboo Creek         6         10           Integra Mining Ltd         Randalls         214         167           Intrepid Mines Limited         Paulsens         86         0           Jinka Minerals Ltd         Burnakura         1         7           Kalgoorlie Onsolidated Gold Mines         Golden Mile – Super Pit         1,578         1,832           Kalgoorlie Mining Company (Bullant) Pty Ltd         Bullant Mine         0         50           La Macha Resources Australia Pty Ltd         Meekatharra – Bluebird         2         2           Mercator Gold Australia Pty Ltd         Meekatharra – Bluebird         2         4           Minjar Gold Pty Ltd         Minjar Gold Project         21         2           Mt Magnet Gold Pty Ltd         Mt Magnet         18         163	Evolution Mining Ltd	Edna May Gold Project	136	129
Interest         Three Mile Hill         90         161           Tindals         57         135           FMR Investments Pty Ltd         Greenfields-Higginsville Plant         79         56           Gordon Stallion Resources Pty Ltd         Minjar Gold Project         23         0           Bolden Stallion Resources Pty Ltd         Minjar Gold Project         23         0           Haoma Mining NL         Bamboo Creek         6         10           Integra Mining Ltd         Randalls         214         167           Intrepid Mines Limited         Paulsens         86         0           Jinka Minerals Ltd         Burnakura         1         7           Kalgoorlie Consolidated Gold Mines         Golden Mile - Super Pit         1,578         1,832           Kalgoorlie Mining Company (Bullant) Pty Ltd         Bullant Mine         0         50           La Mancha Resources Australia Pty Ltd         Fogs Legs Group         245         222           Mercator Gold Australia Pty Ltd         Meekatharra – Bluebird         2         4           Minjar Gold Pty Ltd         Minjar Gold Project         21         24           Mt Magnet Gold Pty Ltd         Mt Magnet         18         163           Mt Magnet Gold Pty Ltd	Focus Minerals Ltd	Coolgardie Group	102	0
FMR Investments Pty Ltd         Greenfields-Higginsville Plant         57         135           FMR Investments Pty Ltd         Greenfields-Higginsville Plant         79         56           Golden Stallion Resources Pty Ltd         Minjar Gold Project         23         0           Haoma Mining NL         Bamboo Creek         6         10           Integra Mining Ltd         Randalls         214         167           Intrepid Mines Ltdinited         Paulsens         86         0           Jinka Minerals Ltd         Burnakura         1         7           Kalgoorlie Consolidated Gold Mines         Golden Mile – Super Pit         1,578         1,838           Kalgoorlie Mining Company (Bullant) Pty Ltd         Bullant Mine         0         50           La Mancha Resources Australia Pty Ltd         Frogs Legs Group         245         222           Mercator Gold Australia Pty Ltd         Meekatharra – Bluebird         2         4           Minjar Gold Pty Ltd         Minjar Gold Project         21         2           Mt Magnet South NL         Mt Magnet South NL         Mt Magnet South NL         3         6           Mulgabbie Mining Pty Ltd         Burbanks Group         4         2         2           Mulgabie Mining Pty Ltd <th< td=""><td></td><td>The Mount</td><td>6</td><td>53</td></th<>		The Mount	6	53
FMR Investments Pty Ltd         Greenfields-Higginsville Plant         79         56           Gordon Sirdar Project         0         51           Golden Stallion Resources Pty Ltd         Minjar Gold Project         23         0           Haoma Mining NL         Bamboo Creek         6         10           Integra Mining Ltd         Randalls         214         167           Integrid Mines Limited         Paulsens         86         0           Jinka Minerals Ltd         Burnakura         1         7           Kalgoorlie Consolidated Gold Mines         Golden Mile – Super Pit         1,578         1,832           Kalgoorlie Mining Company (Bullant) Pty Ltd         Bullant Mine         0         50           La Mancha Resources Australia Pty Ltd         Frogs Legs Group         245         222           White Foil         14         8           Mercator Gold Australia Pty Ltd         Meekatharra – Bluebird         2         4           Minjar Gold Pty Ltd         Minjar Gold Project         21         24           Mt Magnet Gold Pty Ltd         Mt Magnet         18         163           Mt Magnet South NL         Kirkalocka         0         9           Mulgabbie Mining Pty Ltd         Burbanks Group		Three Mile Hill	90	161
Gordon Sirdar Project         0         51           Golden Stallion Resources Pty Ltd         Minjar Gold Project         23         0           Haoma Mining NL         Bamboo Creek         6         10           Integra Mining Ltd         Randalls         214         167           Intrepid Mines Limited         Paulsens         86         0           Jinka Minerals Ltd         Burnakura         1         7           Kalgoorlie Consolidated Gold Mines         Golden Mile – Super Pit         1,578         1,832           Kalgoorlie Mining Company (Bullant) Pty Ltd         Bullant Mine         0         50           La Mancha Resources Australia Pty Ltd         Frogs Legs Group         245         222           White Foil         14         8           Mercator Gold Australia Pty Ltd         Meekatharra – Bluebird         2         4           Minjar Gold Pty Ltd         Minjar Gold Project         21         24           Mt Magnet Gold Pty Ltd         Mt Magnet         18         163           Mt Magnet South NL         Kirkalocka         0         9           Mulgabbie Mining Pty Ltd         Bronzewing         152         274           Navigator (Bronzewing) Pty Ltd         Bronzewing         152		Tindals	57	135
Golden Stallion Resources Pty Ltd         Minjar Gold Project         23         0           Haoma Mining NL         Bamboo Creek         6         10           Integra Mining Ltd         Randalls         214         167           Intrepid Mines Limited         Paulsens         86         0           Jinka Minerals Ltd         Burnakura         1         7           Kalgoorlie Consolidated Gold Mines         Golden Mile – Super Pit         1,578         1,832           Kalgoorlie Mining Company (Bullant) Pty Ltd         Bullant Mine         0         50           La Mancha Resources Australia Pty Ltd         Frogs Legs Group         245         222           White Foil         14         8           Mercator Gold Australia Pty Ltd         Meekatharra – Bluebird         2         4           Minjar Gold Pty Ltd         Minjar Gold Project         21         24           Mt Magnet Sold Pty Ltd         Mt Magnet         18         163           Mt Magnet South NL         Kirkalocka         0         9           Mulgabbie Mining Pty Ltd         Burbanks Group         4         2           Newcrest Australia Ltd         Telfer         1,77         2,256           Newmont Boddington Gold Pty Ltd         Boddington<	FMR Investments Pty Ltd	Greenfields-Higginsville Plant	79	56
Haoma Mining NL         Bamboo Creek         6         10           Integra Mining Ltd         Randalls         214         167           Intrepid Mines Limited         Paulsens         86         0           Jinka Minerals Ltd         Burnakura         1         7           Kalgoorlie Consolidated Gold Mines         Golden Mile – Super Pit         1,578         1,832           Kalgoorlie Mining Company (Bullant) Pty Ltd         Bullant Mine         0         50           La Mancha Resources Australia Pty Ltd         Frogs Legs Group         245         222           White Foil         14         8           Mercator Gold Australia Pty Ltd         Meekatharra – Bluebird         2         4           Minjar Gold Pty Ltd         Minjar Gold Project         21         24           Mt Magnet Gold Pty Ltd         Mt Magnet         18         163           Mt Magnet South NL         Kirkalocka         0         9           Mulgabbie Mining Pty Ltd         Burbanks Group         4         2           Newjator (Bronzewing) Pty Ltd         Bronzewing         152         274           Leonora         11         0           Newcrest Australia Ltd         Telfer         1,778         2,256 <tr< td=""><td></td><td>Gordon Sirdar Project</td><td>0</td><td>51</td></tr<>		Gordon Sirdar Project	0	51
Integra Mining Ltd         Randalls         214         167           Intrepid Mines Limited         Paulsens         86         0           Jinka Minerals Ltd         Burnakura         1         7           Kalgoorlie Consolidated Gold Mines         Golden Mile – Super Pit         1,578         1,832           Kalgoorlie Mining Company (Bullant) Pty Ltd         Bullant Mine         0         50           La Mancha Resources Australia Pty Ltd         Frogs Legs Group         245         222           White Foil         14         8           Mercator Gold Australia Pty Ltd         Meekatharra – Bluebird         2         4           Minjar Gold Pty Ltd         Minjar Gold Project         21         24           Mt Magnet Gold Pty Ltd         Mt Magnet         18         163           Mt Magnet South NL         Kirkalocka         0         9           Mulgabbie Mining Pty Ltd         Burbanks Group         4         2           Navigator (Bronzewing) Pty Ltd         Bronzewing         152         274           Newcrest Australia Ltd         Telfer         1,778         2,256           Newmont Boddington Gold Pty Ltd         Boddington         2,385         2,901           Newmont Yandal Operations Ltd	Golden Stallion Resources Pty Ltd	Minjar Gold Project	23	0
Intrepid Mines Limited         Paulsens         86         0           Jinka Minerals Ltd         Burnakura         1         7           Kalgoorlie Consolidated Gold Mines         Golden Mile – Super Pit         1,578         1,832           Kalgoorlie Mining Company (Bullant) Pty Ltd         Bullant Mine         0         50           La Mancha Resources Australia Pty Ltd         Frogs Legs Group         245         222           White Foil         14         8           Mercator Gold Australia Pty Ltd         Meekatharra – Bluebird         2         4           Minjar Gold Pty Ltd         Minjar Gold Project         21         24           Mt Magnet Gold Pty Ltd         Mt Magnet         18         163           Mt Magnet South NL         Kirkalocka         0         9           Mulgabbie Mining Pty Ltd         Burbanks Group         4         2           Navigator (Bronzewing) Pty Ltd         Bronzewing         152         274           Leonora         11         0           Newcrest Australia Ltd         Telfer         1,778         2,256           Newmont Boddington Gold Pty Ltd         Boddington         2,385         2,901           Newmont Yandal Operations Ltd         Orient Well         Orient Well	Haoma Mining NL	Bamboo Creek	6	10
Jinka Minerals Ltd         Burnakura         1         7           Kalgoorlie Consolidated Gold Mines         Golden Mile – Super Pit         1,578         1,832           Kalgoorlie Mining Company (Bullant) Pty Ltd         Bullant Mine         0         50           La Mancha Resources Australia Pty Ltd         Frogs Legs Group         245         222           White Foil         14         8           Mercator Gold Australia Pty Ltd         Meekatharra – Bluebird         2         4           Minjar Gold Pty Ltd         Minjar Gold Project         21         24           Mt Magnet Gold Pty Ltd         Mt Magnet         18         163           Mt Magnet South NL         Kirkalocka         0         9           Mulgabbie Mining Pty Ltd         Burbanks Group         4         2           Navigator (Bronzewing) Pty Ltd         Bronzewing         152         274           Leonora         11         0           Newcrest Australia Ltd         Telfer         1,778         2,256           Newmont Boddington Gold Pty Ltd         Boddington         2,385         2,901           Newmont Yandal Operations Ltd         Orient Well         0rient Well         0         11	Integra Mining Ltd	Randalls	214	167
Kalgoorlie Consolidated Gold Mines       Golden Mile – Super Pit       1,578       1,832         Kalgoorlie Mining Company (Bullant) Pty Ltd       Bullant Mine       0       50         La Mancha Resources Australia Pty Ltd       Frogs Legs Group       245       222         White Foil       14       8         Mercator Gold Australia Pty Ltd       Meekatharra – Bluebird       2       4         Minjar Gold Pty Ltd       Minjar Gold Project       21       24         Mt Magnet Gold Pty Ltd       Mt Magnet       18       163         Mt Magnet South NL       Kirkalocka       0       9         Mulgabbie Mining Pty Ltd       Burbanks Group       4       2         Navigator (Bronzewing) Pty Ltd       Bronzewing       152       274         Leonora       11       0         Newcrest Australia Ltd       Telfer       1,778       2,256         Newmont Boddington Gold Pty Ltd       Boddington       2,385       2,901         Newmont Yandal Operations Ltd       Jundee       570       660         Nex Metals Explorations Ltd       Orient Well       0       11	Intrepid Mines Limited	Paulsens	86	0
Kalgoorlie Mining Company (Bullant) Pty Ltd         Bullant Mine         0         50           La Mancha Resources Australia Pty Ltd         Frogs Legs Group         245         222           White Foil         14         8           Mercator Gold Australia Pty Ltd         Meekatharra – Bluebird         2         4           Minjar Gold Pty Ltd         Minjar Gold Project         21         24           Mt Magnet Gold Pty Ltd         Mt Magnet         18         163           Mt Magnet South NL         Kirkalocka         0         9           Mulgabbie Mining Pty Ltd         Burbanks Group         4         2           Navigator (Bronzewing) Pty Ltd         Bronzewing         152         274           Leonora         11         0           Newcrest Australia Ltd         Telfer         1,778         2,256           Newmont Boddington Gold Pty Ltd         Boddington         2,385         2,901           Newmont Yandal Operations Ltd         Jundee         570         660           Nex Metals Explorations Ltd         Orient Well         0         11	Jinka Minerals Ltd	Burnakura	1	7
La Mancha Resources Australia Pty Ltd         Frogs Legs Group         245         222           White Foil         14         8           Mercator Gold Australia Pty Ltd         Meekatharra – Bluebird         2         4           Minjar Gold Pty Ltd         Minjar Gold Project         21         24           Mt Magnet Gold Pty Ltd         Mt Magnet         18         163           Mt Magnet South NL         Kirkalocka         0         9           Mulgabbie Mining Pty Ltd         Burbanks Group         4         2           Navigator (Bronzewing) Pty Ltd         Bronzewing         152         274           Leonora         11         0           Newroest Australia Ltd         Telfer         1,778         2,256           Newmont Boddington Gold Pty Ltd         Boddington         2,385         2,901           Newmont Yandal Operations Ltd         Jundee         570         660           Nex Metals Explorations Ltd         Orient Well         0         11	Kalgoorlie Consolidated Gold Mines	Golden Mile – Super Pit	1,578	1,832
Mercator Gold Australia Pty Ltd         Meekatharra – Bluebird         14         8           Mercator Gold Australia Pty Ltd         Meekatharra – Bluebird         2         4           Minjar Gold Pty Ltd         Minjar Gold Project         21         24           Mt Magnet Gold Pty Ltd         Mt Magnet         18         163           Mt Magnet South NL         Kirkalocka         0         9           Mulgabbie Mining Pty Ltd         Burbanks Group         4         2           Navigator (Bronzewing) Pty Ltd         Bronzewing         152         274           Leonora         11         0           Newcrest Australia Ltd         Telfer         1,778         2,256           Newmont Boddington Gold Pty Ltd         Boddington         2,385         2,901           Newmont Yandal Operations Ltd         Jundee         570         660           Nex Metals Explorations Ltd         Orient Well         0         11	Kalgoorlie Mining Company (Bullant) Pty Ltd	Bullant Mine	0	50
Mercator Gold Australia Pty Ltd       Meekatharra – Bluebird       2       4         Minjar Gold Pty Ltd       Minjar Gold Project       21       24         Mt Magnet Gold Pty Ltd       Mt Magnet       18       163         Mt Magnet South NL       Kirkalocka       0       9         Mulgabbie Mining Pty Ltd       Burbanks Group       4       2         Navigator (Bronzewing) Pty Ltd       Bronzewing       152       274         Leonora       11       0         Newcrest Australia Ltd       Telfer       1,778       2,256         Newmont Boddington Gold Pty Ltd       Boddington       2,385       2,901         Newmont Yandal Operations Ltd       Jundee       570       660         Nex Metals Explorations Ltd       Orient Well       0       11	La Mancha Resources Australia Pty Ltd	Frogs Legs Group	245	222
Minjar Gold Pty Ltd       Minjar Gold Project       21       24         Mt Magnet Gold Pty Ltd       Mt Magnet       18       163         Mt Magnet South NL       Kirkalocka       0       9         Mulgabbie Mining Pty Ltd       Burbanks Group       4       2         Navigator (Bronzewing) Pty Ltd       Bronzewing       152       274         Leonora       11       0         Newcrest Australia Ltd       Telfer       1,778       2,256         Newmont Boddington Gold Pty Ltd       Boddington       2,385       2,901         Newmont Yandal Operations Ltd       Jundee       570       660         Nex Metals Explorations Ltd       Orient Well       0       11		White Foil	14	8
Mt Magnet Gold Pty Ltd       Mt Magnet       18       163         Mt Magnet South NL       Kirkalocka       0       9         Mulgabbie Mining Pty Ltd       Burbanks Group       4       2         Navigator (Bronzewing) Pty Ltd       Bronzewing       152       274         Leonora       11       0         Newcrest Australia Ltd       Telfer       1,778       2,256         Newmont Boddington Gold Pty Ltd       Boddington       2,385       2,901         Newmont Yandal Operations Ltd       Jundee       570       660         Nex Metals Explorations Ltd       Orient Well       0       11	Mercator Gold Australia Pty Ltd	Meekatharra – Bluebird	2	4
Mt Magnet South NL       Kirkalocka       0       9         Mulgabbie Mining Pty Ltd       Burbanks Group       4       2         Navigator (Bronzewing) Pty Ltd       Bronzewing       152       274         Leonora       11       0         Newcrest Australia Ltd       Telfer       1,778       2,256         Newmont Boddington Gold Pty Ltd       Boddington       2,385       2,901         Newmont Yandal Operations Ltd       Jundee       570       660         Nex Metals Explorations Ltd       Orient Well       0       11	Minjar Gold Pty Ltd	Minjar Gold Project	21	24
Mulgabbie Mining Pty Ltd       Burbanks Group       4       2         Navigator (Bronzewing) Pty Ltd       Bronzewing       152       274         Leonora       11       0         Newcrest Australia Ltd       Telfer       1,778       2,256         Newmont Boddington Gold Pty Ltd       Boddington       2,385       2,901         Newmont Yandal Operations Ltd       Jundee       570       660         Nex Metals Explorations Ltd       Orient Well       0       11	Mt Magnet Gold Pty Ltd	Mt Magnet	18	163
Navigator (Bronzewing) Pty Ltd       Bronzewing       152       274         Leonora       11       0         Newcrest Australia Ltd       Telfer       1,778       2,256         Newmont Boddington Gold Pty Ltd       Boddington       2,385       2,901         Newmont Yandal Operations Ltd       Jundee       570       660         Nex Metals Explorations Ltd       Orient Well       0       11	Mt Magnet South NL	Kirkalocka	0	9
Leonora110Newcrest Australia LtdTelfer1,7782,256Newmont Boddington Gold Pty LtdBoddington2,3852,901Newmont Yandal Operations LtdJundee570660Nex Metals Explorations LtdOrient Well011	Mulgabbie Mining Pty Ltd	Burbanks Group	4	2
Newcrest Australia LtdTelfer1,7782,256Newmont Boddington Gold Pty LtdBoddington2,3852,901Newmont Yandal Operations LtdJundee570660Nex Metals Explorations LtdOrient Well011	Navigator (Bronzewing) Pty Ltd	Bronzewing	152	274
Newmont Boddington Gold Pty LtdBoddington2,3852,901Newmont Yandal Operations LtdJundee570660Nex Metals Explorations LtdOrient Well011		Leonora	11	0
Newmont Yandal Operations LtdJundee570660Nex Metals Explorations LtdOrient Well011	Newcrest Australia Ltd	Telfer	1,778	2,256
Nex Metals Explorations Ltd Orient Well 0 11	Newmont Boddington Gold Pty Ltd	Boddington	2,385	2,901
	Newmont Yandal Operations Ltd	Jundee	570	660
Norilsk Nickel Australia Pty Ltd Bannockburn Gold Mine 7 0	Nex Metals Explorations Ltd	Orient Well	0	11
	Norilsk Nickel Australia Pty Ltd	Bannockburn Gold Mine	7	0

MINERAL/Company	Operating Site	2010	2011
Northern Star Resources Ltd	Paulsens	73	201
Paddington Gold Pty Ltd	Paddington Gold	500	470
	Binduli	115	198
Ramelius Milling Services Pty Ltd	Burbanks Treatment Plant	18	18
Ramelius Resources Ltd	Wattle Dam	72	66
	Hill 50 - Mt Magnet Group	8	0
Range River Gold Ltd	Indee Group	7	5
	Mt Morgans	86	46
Reed Resources Ltd	Sand Queen	15	1
	Nimbus	6	0
Regis Resources Ltd	Moolart Well - Duketon Group	127	166
	Garden Well	0	70
Silver Lake Resources Ltd	Christmas Flat	6	0
	Daisy-Milano	130	194
	Lakewood - Fimtails Plant	50	58
Saracen Gold Mines Pty Ltd	Carosue Dam	296	297
St Barbara Mines Ltd	Southern Cross - Marvel Loch	412	400
	Leonora Operations - Sons of Gwalia	515	489
	King of the Hills Underground	17	114
St Ives Gold Mining Company Pty Ltd	Kambalda/St Ives	1,613	1,661
Swan Gold Mining Ltd	Davyhurst	7	2
	Mt Ida Group	4	2
Tanami Gold NL	Coyote Group	195	196
The Perth Mint	Perth Mint	96	99
Troy Resources Ltd	Sandstone Group	36	4
Other	Various	23	19
TOTAL GOLD		17,803	20,541
HEAVY MINERAL SANDS			
BHP Titanium Minerals Pty Ltd	Beenup	3	5
Bemax Resources Limited	Bunbury	171	145
Doral Mineral Sands Pty Ltd	Dardanup	261	289
Mintech Chemical Industries Pty Ltd	Rockingham Zirconia Plant	25	36
GMA Garnet Pty Ltd	Narngulu Garnet Plant	30	32
	Port Gregory	31	31
Iluka Resources Limited	Capel	255	492
	Eneabba	103	77
	Narngulu Synthetic Rutile Plants	280	308
	Gingin/Iluka	3	11
TiWest Pty Ltd	Chandala-Muchea	393	369
	Cooljarloo	198	197
	Bunbury Port	14	11
TOTAL HEAVY MINERAL SANDS		1,767	2,003
IRON ORE			
Atlas Iron Ltd	Pardoo	101	88
	Wodgina	46	81
BC Iron Limited	Nullagine	59	325
BHP Billiton Iron Ore Pty Ltd	RGP4/5 Port Hedland Pace Project	126	375
	Boodarie HBI Plant	55	72
	Eastern Ridge Operation	0	334

MINERAL/Company	Operating Site	2010	2011
IRON ORE (continued)	Mining Area C	1,507	1,881
	Mt Whaleback	1,702	1,832
	Nelson Point	1,432	1,434
	Yandi – Marillana Creek Group	0	440
	Yandi 3 Rail Loop Ore Handling Plant	0	37
Calibre Engenium Joint Venture Pty Ltd	Mesa A Rail Construction	24	0
Calibre Projects Pty Ltd	Western Turner Syncline	0	35
•	Brockman 4 – Phase 2	0	105
Citic Pacific Mining Management Pty Ltd	Sino Iron Project	531	611
Cliffs Natural Resources Pty Ltd	Koolyanobbing	754	992
Crosslands Resources Ltd	Cuddingwarra	55	82
	Geraldton Port Storage Facility	54	59
	Jack Hills	123	113
Downer EDI Works Pty Ltd	Warramboo Project	0	28
20e. 22e	Newman Switchyard	5	0
Ferro Metals Australia Pty Ltd	Balla Balla Group	3	2
Fortescue Metals Group Ltd	Anderson Point Port Facility	299	609
Tortoodd Wotald Group Ltd	Christmas Creek	696	1,947
	Cloudbreak	3,100	3,401
	Rail Ballast Quarry	8	17
Hamersley HMS Pty Ltd	Hope Downs	1,238	1,393
Hamersley Iron Pty Ltd	Brockman	599	615
Trainersiey from ty Ltu	Dampier Port Operations and Power Plant	1,820	2,384
	Hismelt Kwinana	93	57
	Marandoo	382	389
	Paraburdoo/Channar/Eastern Range	1,357	1,458
	Tom Price	1,910	2,083
		1,040	1,151
Henry Walker Eltin Cockatoo Pty Ltd	Yandicoogina Cockatoo Island	1,040	1,131
Henry Walker Eltin Contracting Pty Ltd	Eastern Ridge Operation		
Herry Warker Eith Contracting Fty Ltd	5 .	445	405
Kayaya Mining Limitad	Yandi – Marillana Creek Group	1,031	961
Karara Mining Limited	Karara	29	135
Kimberley Metals Group Pty Ltd	Ridges Iron Ore	0	68
MacMahon Holdings Pty Ltd	Orebody 18 – Wheelarra	460	438
Mt Gibson Mining Limited	Extension Hill – Hematite	82	199
	Geraldton Port Storage Facility  Koolan Island	22	24
		521	594
	Perenjori Siding	0	5
	Ruvidini Rail Terminal	83	82
Nameda Civil and Minima Dhy Ltd	Tallering Peak	299	336
Ngarda Civil and Mining Pty Ltd.	Yarrie Nimingarra	388	406
Polaris Metals Pty Ltd	Carina Iron Ore Mine	0	298
Process Minerals International Pty Ltd	Boodarie RSI	30	27
Dia Tinta Iran Ora Dtul +-	Prooleman 4 Operations	0	49
Rio Tinto Iron Ore Pty Ltd	Brockman 4 Operations	553	944
	Cape Lambert Power Station	58	64
	Cape Lambert Expansion	99	114
	Dampier Fuel Wharf	0	107
	Kangaroo Hill Village	0	13

MINERAL/Company	Operating Site	2010	2011
Robe River Mining Co. Pty Ltd	Cape Lambert Port Operations	1,220	1,426
	Pannawonica	631	673
	West Angelas	1,173	1,239
Roy Hill Iron Ore Pty Ltd	Roy Hill	0	8
Sinosteel Midwest Corporation Ltd	Koolanooka	54	115
TOTAL IRON ORE		26,440	33,345
MANGANESE			
Auvex Resources Limited	Ant and Sunday Hill	2	
Pilbara Manganese Pty Ltd	Woodie Woodie	762	805
Process Minerals International	Peak Hill	46	6
	Nicholas Downs	20	18
	Woodie Woodie Tailings Treatment Plant	30	25
TOTAL MANGANESE	·	860	854
NICKEL			
BHP Billiton Minerals Pty Ltd	Ravensthorpe	3	0
BHP Billiton (Nickel West)	Cliffs	255	274
	Kalgoorlie Nickel Smelter	603	649
	Kambalda	204	196
	Kwinana Refinery	457	576
	Leinster	1,111	1,027
	Mt Keith	1,300	1,575
Consolidated Nickel Pty Ltd	Beta-Hunt Nickel Group	5	4
First Quantum Minerals (Australia) Pty Limited	Ravensthorpe	235	1,069
Focus Minerals Ltd	Nepean	1	1,000
Fox Radio Hill Pty Ltd	Radio Hill	27	29
Lake Johnston Ltd	Emily Ann	24	180
Lightning Nickel Pty Ltd	Long Shaft	198	203
Lightning Nickel Fty Ltd	Carnilya Hill	50	203
	Mincor Operations	230	204
	•		
Navilal Miakal Avalan Dhy Ltal	Otter Juan	145	136
Norilsk Nickel Avalon Pty Ltd	Avalon-Bulong Plant	11	13
	Black Swan	27	17
	Cawse	15	15
M : M : O : B : III	Waterloo	8	8
Murrin Murrin Operations Pty Ltd	Murrin Murrin	1,746	1,584
Panoramic Resources Limited	Lanfranchi	267	308
	Savannah Group	327	354
Poseidon Nickel Ltd	Windarra Group	6	24
Xstrata Nickel Australasia Operations Pty Ltd	Cosmos	275	293
	Sinclair	72	104
Southern Cross Energy	Southern Cross Energy Power Group	82	92
Western Areas NL	Forrestania	485	537
TOTAL NICKEL		8,169	9,496
SALT			
Dampier Salt Ltd	Dampier	677	396
	Lake MacLeod	205	248
	Port Hedland	167	172
WA Salt Supply Koolyanobbing Pty Ltd	Lake Deborah	13	9
Onslow Solar Salt Pty Ltd	Onslow	100	127

MINERAL/Company	Operating Site	2010	2011
SALT (continued)			
Shark Bay Salt JV	Useless Loop	127	108
Western Salt Refinery Pty Ltd	Pink Lake	4	1
TOTAL SALT		1,293	1,061
TIN, TANTALUM AND LITHIUM			
Galaxy Resources Ltd	Mt Catlin (Spodumene)	163	146
Global Advanced Metals Greenbushes Pty Ltd	Greenbushes	4	60
	Wodgina	12	215
Haddington Resources Limited	Bald Hill West	1	0
Nagrom and Co.	Kelmscott	61	77
Talison Minerals Pty Ltd	Greenbushes	180	203
	Wodgina	42	0
TOTAL TIN, TANTALUM AND LITHIUM		463	701
TOTAL CHROMITE		88	94
TOTAL CLAYS		101	102
TOTAL CONSTRUCTION MATERIALS		661	786
TOTAL DIMENSION STONE		134	127
TOTAL INDUSTRIAL PEGMATITE MINERALS		34	24
TOTAL LIMESTONE - LIMESAND		165	178
TOTAL MINERAL EXPLORATION		3,198	3,938
TOTAL PHOSPHATE		144	169
TOTAL RARE EARTHS		65	134
TOTAL SILICA – SILICA SAND		285	553
TOTAL SILVER		0	15
TOTAL TALC		77	56
TOTAL TUNGSTEN AND MOLYBDENUM		51	90
TOTAL VANADIUM		19	283
TOTAL VARIOUS PORTS		613	852
ALL OTHER MATERIALS		23	23
TOTAL MINERALS		76,921	92,341

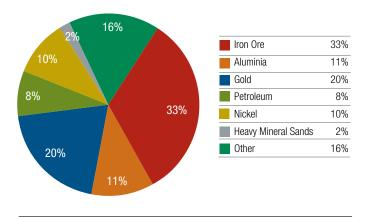


Figure 60. Minerals and Petroleum Employment 2011
Total 100,641 Source: DMP and Petroleum Producing Companies

#### PETROLEUM EMPLOYMENT DATA SOURCES

For areas under state jurisdiction, petroleum employment data is compiled from monthly safety reports submitted to the Department of Mines and Petroleum. This is for Western Australian petroleum facilities and pipelines both onshore and in coastal waters.

This data represents the average number of persons employed at operating sites, including contractor employees, over a 12 month period.

The relevant acts used to collect this data are:

Petroleum Pipelines Act 1969; Petroleum and Geothermal Energy Resources Act 1967; and Petroleum (Submerged Lands) Act 1982.

It is important to note that according to the relevant acts listed above, petroleum is typically defined as any naturally occurring hydrocarbon or mixture of hydrocarbons, whether in a gaseous, liquid or solid state. Therefore, persons employed in petroleum activities involving significant processing to produce a saleable product are excluded from DMP's petroleum employment dataset. This includes people working at onshore liquefied natural gas (LNG) facilities.

From 1 January 2012 the responsibility for administering safety regulation for coastal waters under the *Petroleum (Submerged Lands) Act 1982* reverted to DMP. This service had previously been provided by the National Offshore Petroleum Safety Authority (NOPSA) which is now known as the National Offshore Petroleum Safety and Environment Management Authority (NOPSEMA). NOPSEMA is responsible for administering safety regulation in Commonwealth waters.

In order to capture the wider extent of petroleum employment, offshore Western Australia plus LNG facilities, the Department conducts a survey of petroleum producing companies in Western Australia to estimate the average number of people working in locations not within scope of DMP's petroleum safety regulatory responsibilities.

Estimates are derived from contacting petroleum companies including WoodsideEnergy Ltd and Chevron (Australia) Pty Ltd to ascertain the number of people working at oil and gas sites in offshore Commonwealth waters and onshore LNG processing facilities. Where possible, estimates include both direct and contract employees working at operational sites and on major developments such as the Gorgon and Wheatstone projects.

MINERAL/Company	Operating Site	2011
<b>PETROLEUM</b> (onshore facilities and pipelines covered under <i>Petroleum Pipelines Act 1969</i> and <i>Petroleum Geothermal Energy Resources Act 1967</i> ) *		
APA Group	includes Parmelia and Telfer Nifty Pipelines	135
Apache Energy Ltd	Burrup Fertilisers Lateral, Devil Creek and Varanus	555
APT Parmelia Pty Ltd	Mondarra Gas Storage Facility	18
ARC Energy Ltd	includes Dongara and Hovea Production facilities and Woodada Gas Field	137
BHP Billiton Petroleum	Griffin Export Facility, Macedon Gas Project	111
Buru Energy	includes Athos, Century Rig, Commodore East, Ensign Rig and Yulleroo	72
Chevron (Australia) Pty Ltd	Gorgon, WA Oil Asset and Drilling	557
DBNGP (WA) Transmission Pty Ltd	Dampier-Bunbury Natural Gas Pipeline	222
Epic Energy Corp Shared Services Pty Ltd	Pilbara Pipeline System	16
Goldfields Gas Transmission Pty Ltd	Goldfields Gas Pipeline	69
Origin Energy Resources Ltd	Beharra Springs, Jingemia	49
Pilbara Iron	Cape Lambert Lateral, Paraburdoo Gas Lateral	20
Roc Oil (WA) Pty Ltd	Arrowsmith Stabilisation Facility	23
Southern Cross Pipelines Aust Pty Ltd	Mt Keith, Parkeston, Kambalda and Leinster Laterals	24
Other	Various sites	112
TOTAL WA ONSHORE AND COASTAL WATERS	3	2,120 **
Estimated offshore petroleum (Commonwealth waters) plus LNG processing facilities		6,180 ***
TOTAL PETROLEUM		8,300

- \* From 1 January 2012, the responsibility for administering safety regulation for coastal waters under the *Petroleum (Submerged Lands) Act 1982* reverted to DMP.
- \*\* Excludes operational personnel working at onshore LNG processing facilities and oil and gas sites located in Commonwealth offshore waters.
- Estimate is derived from contacting petroleum companies including Woodside Energy Ltd and Chevron (Australia) Pty Ltd to ascertain the number of people working at oil and gas sites in offshore Commonwealth waters and onshore LNG processing facilities.

### TABLE 11. PRINCIPAL MINERAL AND PETROLEUM PRODUCERS EFFECTIVE APRIL 2012

# BASE METALS COPPER-LEAD-ZINC

Aditya Birla Minerals Ltd, Level 3, 256 Adelaide Terrace, Perth WA 6000, (08) 9366 8800, Nifty. www.adityabirlaminerals.com.au/ aboutusoverview.asp

BHP Billiton (Nickel West), 191 Great Eastern Highway, Belmont WA 6104, (08) 6272 3000, Kambalda. www.bhpbilliton.com

Minmetals Australia Pty Ltd, Level 8, 564 St Kilda Road, Melbourne Vic 3004, (03) 9520 6800, Golden Grove. www.minmetals.com/index.jsp

Jabiru Metals Limited, Ground Floor, 1205 Hay Street, West Perth WA 6005, (08) 9426 8300, Jaguar. www.jabirumetals.com.au

Newcrest Mining Ltd, 193 Great Eastern Highway, Belmont WA 6104, (08) 9270 7070, Telfer. www.newcrest.com.au

Newmont Boddington Gold Pty Ltd, Post Office Box 48, BODDINGTON WA 6390 (08) 9883 3400, Boddington. www.newmont.com

# BAUXITE-ALUMINA ALUMINA

Alcoa of Australia Limited, 181–205 Davy Street, Booragoon WA 6154, (08) 9316 5111, Del Park, Willowdale, Huntly. www.alcoa.com.au Worsley Alumina Pty Ltd, PO Box 344, Collie WA 6225, (08) 9734 8311, Boddington. www.wapl.com.au

### **CHROMITE**

Consolidated Minerals, Level 1, 28 Ventnor Avenue, West Perth WA 6005, (08) 9460 7000, Coobina. www.consminerals.com.au

# **CLAY** ATTAPULGITE

Hudson Resources Ltd, 2 Kemp Street, Narngulu, Geraldton WA 6530, (08) 9923 3604, Lake Nerramyne. www.hudsonresources.com

#### **CLAY SHALE**

Wesfarmers Premier Coal Ltd, Premier Road, Collie WA 6225, (08) 9780 2222, Collie. www.wesfarmers.com.au

The Griffin Coal Mining Company Pty Limited, Level 15, 28 The Esplanade, Perth WA 6000, (08) 9261 2800, Collie. www.griffincoal.com.au

### **SAPONITE**

Watheroo Minerals Pty Ltd, PO Box 353, Dunsborough WA 6281, (08) 9756 6121, Watheroo Clays. www.bentoniteproductswa.com.au

#### COAL

The Griffin Coal Mining Company Pty Limited, Level 15, 28 The Esplanade, Perth WA 6000, (08) 9261 2800, Collie. www.griffincoal.com.au Wesfarmers Premier Coal Ltd, Premier Road, Collie WA 6225, (08) 9780 2222, Collie. www.wesfarmers.com.au

# CONSTRUCTION MATERIALS AGGREGATE/GRAVEL/SAND/ROCK

Boral Resources (WA) Ltd, 63–69 Abernethy Road, Belmont WA 6104, (08) 9333 3400, Gnangara, Grosmont. www.boral.com.au

Hanson Construction Pty Ltd, 123 Burswood Road, Burswood WA 6100, (08) 9311 8811, Turner River. www.hanson.com.au

Holcim (Australia) Pty Ltd, Technology Park, 18–20 Brodie–Hall Drive, Bentley WA 6102, (08) 9212 2000, Burrup–Dampier, Newman, Turner River. www.holcim.com.au

Northern Transport Company Pty Ltd, Lot 550 Onslow Road, Onslow WA 6710, (08) 9184 6291, Onslow. www.ntc.net.au

Rocla Quarry Products, 130 Fauntleroy Avenue, Redcliffe WA 6104, (08) 9475 2500, Various sites. www.rocla.com.au

Tuma Holdings Pty Ltd, T/as Action Sand Supplies 42 Noel Road, Gooseberry Hill WA 6076, (08) 9275 1100, Mobile: 0408 923 801, Chidlow.

WA Limestone Co., 41 Spearwood Avenue, Bibra Lake WA 6163, (08) 9434 2299, Pickering Brook. www.walimestone.com

#### DIAMONDS

Argyle Diamonds Australia 2 Kings Park Road, West Perth WA 6005, (08) 9482 1166, Arayle. www.argylediamonds.com.au

Kimberley Diamond Company,

Level 3, 52 Kings Park Road, West Perth WA 6005, (08) 9426 9888, Ellendale. www.gemdiamonds.com

# **DIMENSION STONE GRANITE**

Fraser Range Granite NL, Eyre Highway, Norseman WA 6443, (08) 9039 3442, Fraser Range Granite.

#### **FELDSPAR**

Sibelco Australia Limited, 26 Tomlinson Road, Welshpool WA 6106, (08) 9362 1411, Mukinbudin. www.sibelco.com.au

#### GOLD

A1 Minerals Limited, Suite 34, 25 Walters Drive, Osborne Park WA 6017, (08) 9244 1400, Brightstar. www.a1minerals.com.au

Agnew Gold Mining Co Pty Ltd. PMB 10, Leinster WA 6437, (08) 9088 3822. Agnew. www.goldfields.co.za

AngloGold Australia Ltd, Level 13, St Martins Tower, 44 St Georges Terrace. Perth WA 6000. (08) 9425 4600, Sunrise Dam. www.anglogoldashanti.com Apex Minerals NL, Level 1, 10 Ord Street,

West Perth WA 6005, (08) 6311 5555,

Wiluna.

www.apexminerals.com.au

Alacer Gold Corp,

Level 3, 18 Parliament Place, West Perth WA 6005, (08) 9226 0625, Higginsville, South Kal Mines.

www.avocaresources.com.au

Barrick Gold of Australia Limited.

Level 10, 2 Mill Street, Perth WA 6000. (08) 9212 5777, Darlot, Lawlers, Plutonic, Granny Smith, Kanowna Belle, East Kundana, Kalgoorlie. www.barrick.com

Catalpa Resources Ltd. Level 1, 9 Havelock Street, West Perth WA 6005.

(08) 9216 9700.

Edna May.

www.catalparesources.com.au

Crescent Gold Limited,

Level 2, 40 Subiaco Square, Subiaco WA 6008, (08) 6380 7100, Laverton. www.crescentgold.com

Focus Minerals Limited,

Level 10, Exchange House, 68 St Georges Terrace, Perth WA 6000, (08) 9215 7888. Coolgardie-Redemption, Laverton. The Mount. Tindals. www.focusminerals.com.au

Integra Mining Limited,

168 Stirling Highway, Nedlands WA 6009. (08) 9423 5920, Aldiss¬-Randalls. www.integramining.com.au

Kalgoorlie Consolidated Gold Mines Pty Ltd,

Private Mail Bag 27, Kalgoorlie WA 6433, (08) 9022 1100, Golden Mile Fimiston Super Pit. www.superpit.com.au

La Mancha Resources Inc., Level 1, 12 St Georges Terrace,

Perth WA 6000, (08) 9268 4000,

Mungari East, Frogs Leg, White Foil.

www.lamancha.ca

Navigator Resources Limited,

45 Richardson Street, West Perth WA 6005, (08) 9226 5311, Bronzewing, www.navigatorresources.com.au

Norseman Gold plc,

Suite 1D, Ground Floor, 21 Teddington Road. Burswood WA 6100, (08) 9473 2299, Central Norseman. www.norsemangoldplcl.com

Northern Star Resources,

Level 1, 24 Mumford Place, Balcatta WA 6021, (08) 6241 1888, Paulsens. www.nsrltd.com

**Newcrest Mining Ltd,** 

193 Great Eastern Highway, Belmont WA 6104, (08) 9270 7070, Telfer. www.newcrest.com.au

**Newmont Mining Corporation,** 

Level 1, 388 Hay Street, Subiaco WA 6008, (08) 9423 6100, Boddington, Jundee, Kalgoorlie, www.newmont.com

Norseman Gold Plc.

Suite 1D, 21 Teddington Road, Burswood WA 6100, (08) 9473 2222, Norseman. www.norsemangoldplc.com

Paddington Gold Pty Ltd,

Menzies Highway, PO Box 1653. Kalgoorlie WA 6430, (08) 9080 6800, Paddington, Navajo-Chief. www.nortongoldfields.com.au

# TABLE 11. PRINCIPAL MINERAL AND PETROLEUM PRODUCERS EFFECTIVE APRIL 2012

#### Ramelius Resources Limited,

Level 1, 130 Royal Street, East Perth WA 6004, (08) 9202 1127, Mt Magnet, Wattle Dam. www.rameliusresources.com.au

#### Regis Resources Limited,

Level 1, 1 Alvan Street, Subiaco WA 6008, (08) 9442 2290, Moolart Well–Duketon. www.regisresources.com

# Saracen Mineral Holdings Limited,

Level 5, 89 St Georges Terrace, Perth WA 6000, (08) 9212 4100, Porphyry. www.saracen.com.au

# Silver Lake Resources Limited,

31 Malcolm Street, West Perth WA 6005, (08) 6313 3800, Mt Monger–Silver Lake. www.silverlakeresources.com.au

# St Barbara Limited,

1205 Hay Street, West Perth WA 6005, (08) 9476 5555, Marvel Loch–Southern Cross, King of the Hills, Sons of Gwalia. www.stbarbara.com.au

#### St Ives Gold Mining Co Pty Ltd,

PO Box 359, Kambalda WA 6442, (08) 9088 1111, Kambalda–St Ives. www.goldfields.co.za

#### Tanami Gold NL,

Level 4, 50 Colin Street, West Perth WA 6005, (08) 9212 5999, Tanami Coyote. www.tanami.com.au

#### **GYPSUM**

# Dampier Salt Pty Ltd,

37 Belmont Avenue, Belmont WA 6104, (08) 9270 9270, Lake MacLeod. www.dampiersalt.com.au

# **Gypsum Industries,**

Suite 1, 110 Robinson Avenue, Belmont WA 6104, 1800 644 951, Lake Cowcowing. www.aglime.com.au

# Lake Hillman Mining Pty Ltd,

PO Box 1, Kalannie WA 6468, (08) 9666 2045, Lake Hillman.

# Wandhill Gypsum,

P0 Box 46, Gibson WA 6448, (08) 9075 3031, Scaddan.

# Whitfield Minerals Pty Ltd,

PO Box 1363, Mandurah WA 6210, (08) 9535 9299, Lake Cowan.

# **HEAVY MINERAL SANDS**GARNET SAND

# GMA Garnet Pty Ltd,

Level 18 Exchange Plaza, 2 The Esplanade Perth WA 6000, (08) 9287 3200, Port Gregory. www.garnetsales.com

# ILMENITE, LEUCOXENE, RUTILE AND ZIRCON

#### Bemax Resources Limited,

Koombana Drive, North Shore, Bunbury WA 6230, (08) 9721 0200, Ludlow, Gwindinup Mine. www.bemax.com.au

#### Doral Mineral Sands Pty Ltd,

Lot 7, 1 Harris Road, Picton WA 6229, (08) 9725 5444, Dardanup. www.doral.com.au

#### Iluka Resources Ltd.

Level 23, 140 St Georges Terrace, Perth WA 6000, (08) 9360 4700. Capel, Eneabba. www.iluka.com

# TiWest Pty Ltd,

Technology Park, 1 Brodie–Hall Drive, Bentley WA 6102, (08) 9365 1333, Cooljarloo. www.tiwest.com.au

# **IRON ORE**

#### Atlas Iron Ltd.

Level 9, Alluvion, 58 Mounts Bay Road, West Perth WA 6005. (08) 9476 7900, Pardoo, Wodgina. www.atlasiron.com.au

#### BC Iron Limited,

Level 1, 15 Rheola Street, West Perth WA 6005, (08) 6311 3400, Nullagine. www.bciron.com.au

#### BHP Billiton Iron Ore (Goldsworthy) Ltd,

225 St Georges Terrace, Perth WA 6000, (08) 6224 4444, Mining Area C. www.bhpbilliton.com

## BHP Billiton Iron Ore Ltd,

225 St Georges Terrace, Perth WA 6000, (08) 6224 4444, Jimblebar, Newman, Yandicoogina. www.bhpbilliton.com

# Channar Mining Pty Ltd,

152 St Georges Terrace, Perth WA 6000, (08) 9327 2327, Channar.

### Cliffs Natural Resources Pty Ltd,

Level 12, 1 William Street, Perth WA 6000, (08) 9426 3333, Cockatoo Island, Koolyanobbing. www.cliffsnaturalresources.com

#### Fortescue Metals Limited.

Level 2, 87 Adelaide Terrace, East Perth WA 6004, (08) 6218 8888, Cloud Break, Christmas Creek. www.fmgl.com.au

#### Gindalbie Metals Ltd,

Level 9, London House, 216 St Georges Terrace, Perth WA 6000, (08) 9480 8700, Karara–Blue Hills. www.gindalbie.com.au

# Hamersley Iron Pty Ltd,

152 St Georges Terrace,
Perth WA 6000,
(08) 9327 2327,
Brockman, Namuldi, Mesa J, Channar,
Eastern Range, Hope Downs, Marandoo,
Paraburdoo, Tom Price, West Angelas,
Yandicoogina.
www.hamersleyiron.com

# Hope Downs Management Services Pty Ltd,

152 St Georges Terrace, Perth WA 6000, (08) 9327 7000, Hope Downs. www.riotintoironore.com

# Kimberley Metals Group,

Suite C5, 1 The Esplanade, Mt Pleasant WA 6153, (08) 9364 2699, Ridges. www.kmetgroup.com

#### Mineral Resources Limited,

1 Sleat Road, Applecross WA 6153, (08) 9329 3600, Poondano, Carina. www.mineralresources.com.au

#### Moly Mines Limited,

46-50 Kings Park Road, West Perth WA 6005, (08) 9429 3300, Spinifex Ridge www.molymines.com

#### Mt Gibson Iron Limited,

1st Floor, 7 Havelock Street, West Perth WA 6005, (08) 9426 7500, Mt Gibson Iron, Koolan Island, Tallering Peak. www.mtgibsoniron.com.au

#### Murchison Metals Ltd,

Level 1, 5 Ord Street, West Perth WA 6005, (08) 9492 2600, Jack Hills. www.mml.net.au

# Robe River Iron Associates,

Level 22, Central Park, 152–158 St Georges Terrace, Perth WA 6000, (08) 9327 2000, Pannawonica, West Angelas. www.riotinto.com

#### Sinosteel Midwest Corporation Limited,

7 Rheola Street, West Perth WA 6005, (08) 9429 4888, Koolanooka. www.smcl.com.au

### LIMESAND-LIMESTONE

# Cockburn Cement Ltd,

Lot 242, Russell Road, Munster WA 6163, (08) 9411 1000, Cockburn, Denison, Ledge Point, Wanneroo. www.cockburncement.com.au

#### Gypsum Industries of Australia,

Suite 1, 110 Robinson Avenue, Belmont WA 6104, 1800 644 951, Cervantes, Dongara–Denison, Lancelin, Jurien. www.aglime.com.au/

# Limestone Resources Australia Pty Ltd,

25-29 Frobisher Street, Osborne Park WA 6017, (08) 9340 0022, Wanneroo, Moore River, Carabooda. www.limestone-resources.com.au WA Limestone Co., 41 Spearwood Avenue, Bibra Lake WA 6163, (08) 9434 2299, Various sites throughout State. www.walimestone.com/

# **MANGANESE**

Pilbara Manganese Pty Ltd, Lot 2524 North West Coastal Highway, South Hedland WA 6722, (08) 9172 0900, Woodie Woodie. www.consminerals.com.au

#### Process Minerals International Pty Ltd,

1 Sleat Road, Applecross WA 6153, (08) 9329 3800, Woodie Woodie, Nickolas Downs. www.processminerals.com.au

### **NICKEL**

BHP Billiton (Nickel West), 191 Great Eastern Highway, Belmont WA 6104, (08) 6272 3000, Kambalda, Leinster, Mt Keith, Kalgoorlie, Kwinana. www.bhobilliton.com

# First Quantum Minerals (Australia) Pty Ltd,

Level 1, 24 Outram Street, West Perth WA 6005, (08) 9346 0100, Ravensthorpe. www.first-quantum.com

# Independence Group NL,

Suite 1, 183 Great Eastern Highway, Belmont WA 6104, (08) 9479 1777, Long Nickel. www.independencegroup.com.au

# Minara Resources Limited,

Level 4, 30 The Esplanade, Perth WA 6805, (08) 9226 1099, Murrin Murrin. www.minara.com.au

# TABLE 11. PRINCIPAL MINERAL AND PETROLEUM PRODUCERS EFFECTIVE APRIL 2012

#### Mincor Resources NL,

Level 1, 56 Ord Street, West Perth WA 6005, (08) 9476 7200, Carnilya Hill, Coronet, McMahon, Mariners, Miitel, North Kambalda, Otter Juan, South Kambalda. www.mincor.com.au

#### Norilsk Nickel Australia Pty Ltd,

Level 1, 88 Colin Street, WEST PERTH WA 6005, (08) 9426 0100, Lake Johnson. www.nornik.ru/en

# Panoramic Resources Ltd,

Level 9, 553 Hay Street, Perth WA 6000, (08) 9225 0999, Savannah, Lanfranchi Tramways. www.panoramicresources.com

#### Western Areas NL,

Level 1, 11 Ventnor Avenue, West Perth WA 6005, (08) 9334 7777, Forrestania, Flying Fox, Lounge Lizard, Spotted Quoll. www.westernareas.com.au

# Xstrata Nickel Australasia,

Level 3, 24 Outram Street, West Perth WA 6005, (08) 9213 1588, Cosmos, Sinclair. www.xstrata.com

# **PALLADIUM**

BHP Billiton (Nickel West), 191 Great Eastern Highway, Belmont WA 6104, (08) 9479 0500, Kambalda. www.bhpbilliton.com

#### **PETROLEUM**

Apache Energy Ltd,
Level 9, 100 St Georges Terrace,
Perth WA 6000,
(08) 6218 7100,
Albert, Artreus, Bambra,
Double Island, Gipsy, Gudrun, Harriet,
Hoover, Lee, Legendre, John Brookes,
Linda, Little Sandy, Mohave,
North Alkimos, Pedirka, Rose,
Simpson, Sinbad, South Plato,
Van Gogh, Victoria, West Cycad,
Wonnich.
www.apachecorp.com

#### AWE Ltd.

Level 16, 40 Mount Street, North Sydney NSW 2060, (02) 8912 8000, Apium, Corbyas, Hovea–Eremia, Mt Horner, Dongara, Woodada, Xyris, Yardarino. http://www.awexp.com.au/irm/content/ home.html

# **Buru Energy Limited,**

Level 2, 97 William Street, Perth WA 6000, Freecall: 1800 337 330, Blina, Lloyd. www.buruenergy.com.au

# BHP Billiton Petroleum (North West Shelf) Pty Ltd,

Level 42, Central Park, 152–158 St Georges Terrace, Perth WA 6000, (08) 9338 4888, Chinook–Scindian, Crosby, Eskdale, Macedon, Pyranees, Ravensworth, Stickle, Stybarrow. www.bhpbilliton.com

# Chevron Australia Pty Ltd,

Level 24, QV1 Building, 250 St Georges Terrace, Perth WA 6000, (08) 9216 4000, Barrow Island, Cowle, Crest, Roller–Skate, Saladin, Yammaderry. www.chevron.com

#### **ENI Australia Limited,**

Level 3, 40 Kings Park Road, West Perth WA 6005, (08) 9320 1111, Blacktip, Woollybutt. Origin Energy Resources Ltd, 34 Colin Street, West Perth WA 6005.

(08) 9324 6111, Beharra Springs, Jingemia. www.originenergy.com.au

Roc Oil Company Limited,

Level 2, 201 Adelaide Tce, East Perth WA 6004, (08) 9219 7111, Cliff Head.

www.rocon.com.at

#### Santos Limited.

Level 1, 40 The Esplanade, Perth WA 6000, (08) 9333 9500, Mutineer–Exeter. www.santos.com.au

### Vermilion Oil and Gas Australia Pty Ltd,

Level 5, 30 The Esplanade, Perth WA 6000, (08) 9215 0300, Wandoo. www.vermilionenergy.com/

#### Woodside Energy Ltd.

240 St Georges Terrace,
Perth WA 6000,
(08) 9348 4000,
Angel, Athena, Cossack, Echo–Yodel,
Goodwyn, Hermes, Laminaria East,
North Rankin, Wanaea, Vincent, Enfield.
www.woodside.com.au

#### **PLATINUM**

BHP Billiton (Nickel West) 191 Great Eastern Highway, Belmont WA 6104, (08) 6272 3000, Kambalda. www.bhpbilliton.com

#### **SALT**

Dampier Salt Pty Ltd, 37 Belmont Avenue, Belmont WA 6104, (08) 9270 9270, Dampier, Lake MacLeod, Port Hedland. www.dampiersalt.com.au

# Onslow Salt Pty Ltd,

Level 16, 2 The Esplanade, Perth WA 6000, (08) 9265 8000, Onslow Salt.

# Shark Bay Salt Joint Venture,

Level 16, 2 The Esplanade, Perth WA 6000, (08) 9265 8000, Useless Loop.

#### WA Salt Supply Ltd.

Cockburn Road, Hamilton Hill WA 6163, (08) 9431 9431, Lake Deborah East. www.wasalt.com.au

# SILICA – SILICA SAND SILICA

Simcoa Operations Pty Ltd, 973 Marriott Road, Wellesley WA 6233 (08) 9780 6666, Dalaroo, Kemerton. www.simcoa.com.au

# **SILICA SAND**

Austsand Pty Ltd, 570 Mindijup Road, Manypeaks WA 6328, (08) 9846 1222, Mindijup.

# Kemerton Silica Sand Pty Ltd,

Suite 5, 363-367 Albany Highway Victoria Park WA 6100, (08) 9355 0266, www.ksspl.com.au.

#### Rocla Quarry Products,

3 Casella Place, Kewdale WA 6105, (08) 9353 9800, Gnangara. www.rocla.com.au

# **SPONGOLITE**

Opalbase Nominees Pty Ltd, Red Gum Pass, Kendenup WA 6323, (08) 9841 7549, Red Gum Spongolite.

#### **TALC**

Luzenac Australia Pty Ltd, Perenjori Road, Three Springs WA 6519, (08) 9954 3000, Three Springs. www.luzenac.com

# Sibelco Australia and New Zealand,

26 Tomlinson Road, Welshpool WA 6106, (08) 9362 1411, Mt Seabrook. www.unimin.com.au

# TIN-TANTALUM-LITHIUM SPODUMENE

# Galaxy Resources Ltd,

Level 2, 16 Ord Street, West Perth WA 6005, (08) 9215 1700, Mt Cattlin.

www.galaxyresources.com.au

#### Talison Minerals Ltd,

Level 4, 37 St Georges Terrace, Perth WA 6000, (08) 9263 5555, Greenbushes.

www.talison.com.au

#### **TANTALUM**

Galaxy Resources Ltd, Level 2, 16 Ord Street, West Perth WA 6005, (08) 9215 1700, Mt Cattlin.

www.galaxyresources.com.au

# Global Advanced Metals Pty Ltd,

Ground Floor, 76 Kings Park Road, West Perth WA 6005, (08) 96217 2500, Greenbushes, Wodgina. www.globaladvancedmetals.com

#### TIN

# Global Advanced Metals Pty Ltd,

Ground Floor, 76 Kings Park Road, West Perth WA 6005, (08) 96217 2500, Greenbushes, Wodgina. www.globaladvancedmetals.com

# **DATA SOURCES**

Quantities and values for minerals and petroleum in this publication are collected from a variety of sources including:

The Department's royalty returns, various company annual reports and quarterly Australian Stock Exchange reports, State port authority statistics, the ABS and BREE.

Quantities specified relate to either mine production or sales as listed below for each commodity.

Mine Production
Clays
Coal
Construction Materials
Dimension Stone
Gold
Gypsum
Limesand-Limestone-Dolomite
Silica – Silica Sand
Talc
Sales
Alumina
Base Metals (Copper, Lead and Zinc)
Chromite
Diamonds
Gem and Semi-Precious Stones
Heavy Mineral Sands
Industrial Pegmatite Minerals
Iron Ore
Manganese
Nickel Industry (Nickel, Cobalt, Platinum and Palladium)
Petroleum
Pigments
Salt
Silver
Spongolite
Tin-Tantalum-Lithium

# **ABBREVIATIONS**

A\$	Australian dollar	kt	thousand tonnes	
ABARE	Australian Bureau of Agricultural and Resource Economics	LME	London Metal Exchange	
ABS	Australian Bureau of Statistics	Mboe	Millions of barrels of oil equivalent	
bbl	barrels of oil	Mtoe	Million tonnes of oil equivalent	
Bcm	billion cubic metres	Mct	million carats	
Btu	British Thermal Units	Moz	million ounces	
ct	carat	Mt	million tonnes	
GDP	Gross Domestic Product	0Z	ounce	
Gm³	billion cubic metres	OPEC	Organisation of Petroleum Exporting Countries	
ha	hectares	RBA	Reserve Bank of Australia	
km	kilometres	t/a	tonnes per annum	
km²	square kilometres	Tcf	trillion cubic feet	
		US\$	United States dollar	

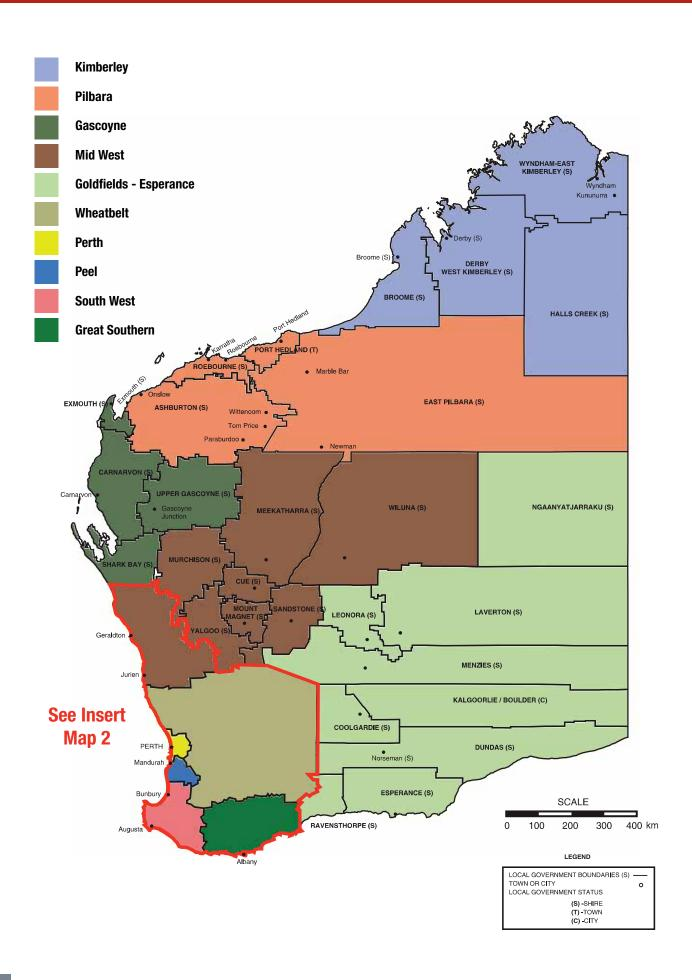
# **WEIGHTS AND MEASURES**

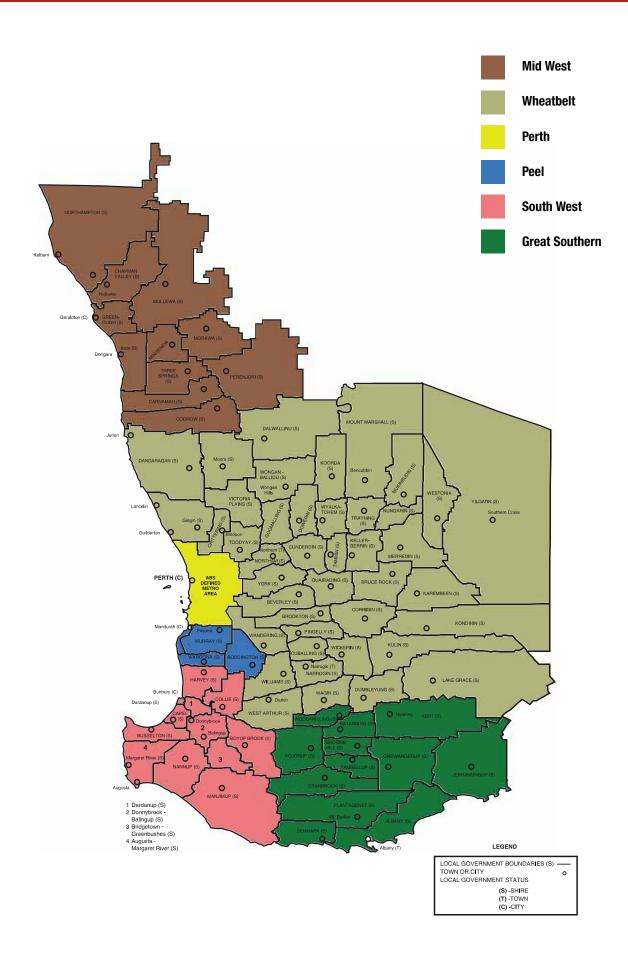
Kilo	1000¹	10 <sup>3</sup>	1,000
Mega	1000 <sup>2</sup>	106	1,000,000
Giga	1000³	10 <sup>9</sup>	1,000,000,000
Tera	10004	1012	1,000,000,000,000
Peta	10005	1015	1,000,000,000,000
Exa	10006	1018	1,000,000,000,000,000
Zetta	10007	10 <sup>21</sup>	1,000,000,000,000,000,000
Yotta	10008	1024	1,000,000,000,000,000,000,000

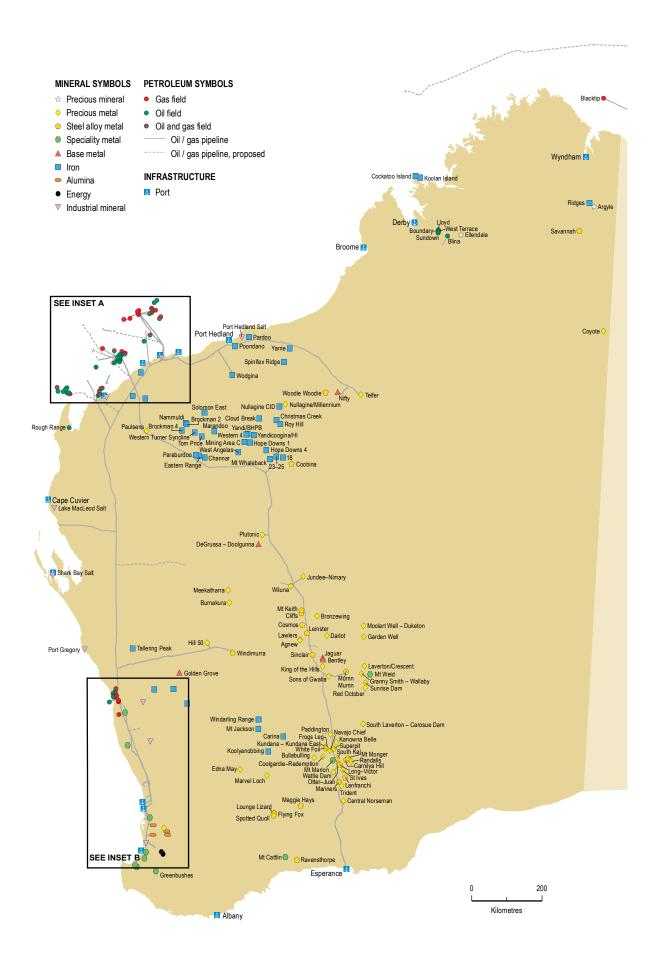
# **UNITS AND CONVERSION FACTORS**

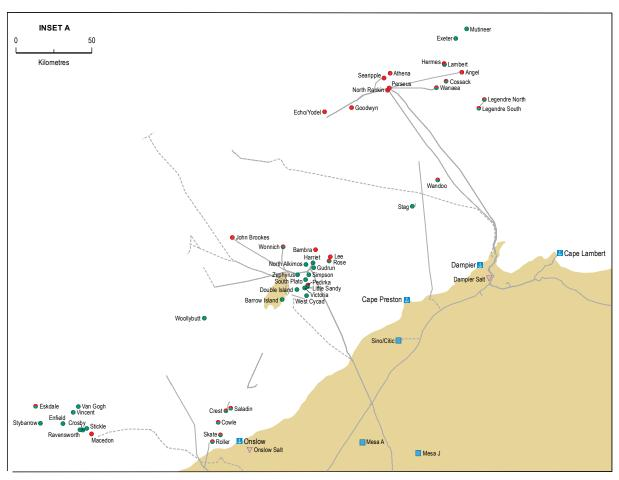
	Metric Unit	Symbol	Imperial Unit				
Mass	1 gram	g	= 0.032151 troy (fine) ounce (oz)				
	1 kilogram	kg	= 2.204624 pounds (lb)				
	1 tonne	t	= 1.10231 United States short ton [1 US short ton = 2,000 lb]				
	1 tonne	t	= $0.98421$ United Kingdom long ton [1 UK long ton = $2,240$ lb]				
	1 tonne LNG	t	= 52,000,000 British Thermal Units (Btu)				
Volume	1 kilolitre	kl	= 6.28981 barrels (bbl)				
	1 cubic metre	m³	= 35.3147 cubic feet (ft³)	[1 kilolitre (	kl) = 1 cubic metre (m³)]		
Energy	1 kilojoule	kj	= 0.94781 British Thermal Units (Btu)				
	<b>Energy Content</b>			Prefix			
Coal	19.7 GJ/t			kilo (k)	10 <sup>3</sup>		
Condensate	32.0 MJ/L			mega (M)	106		
Crude oil	37.0 MJ/L			giga (G)	10 <sup>9</sup>		
LNG	25.0 MJ/L			tera (T)	1012		
Natural gas	38.2 MJ/m <sup>3</sup>			peta (P)	1015		
LPG-butane	28.7 MJ/L (1tonne LPG-butane = 1,720 litres)						
LPG-propane	pane 25.4 MJ/L (1tonne LPG-propane = 1,960 litres)						


# **MAP 1. LOCAL GOVERNMENT BOUNDARIES**













Government of Western Australia Department of Mines and Petroleum Mineral House, 100 Plain Street East Perth, Western Australia 6004

Telephone: +61 8 9222 3333 Facsimile: +61 8 9222 3568 Email: dmp@dmp.wa.gov.au Website: www.dmp.wa.gov.au

For specific enquiries regarding this publication, please email: jill.gregory@dmp.wa.gov.au

Published June 2012 DMPAPR12\_1857